- 1 Wi-Fi Alliance Wireless ISP Roaming (WISPr)
- 2 Release Date: February 2003
- 3 Version: 1.0
- 4
- 5

# Best Current Practices for Wireless Internet Service Provider (WISP) Roaming

6 **Purpose and Scope of this Document** 

7 This document specifies recommended Best Current Practices for Wi-Fi based Wireless Internet Service Provider (WISP) roaming. This document does not specify a standard of any kind, but does rely on the 8 9 operational application of standards-based protocols and methodologies. It is beyond the scope of WISPr to 10 develop, monitor or enforce minimum criteria for WISP roaming. Parties to the roaming process are therefore encouraged to follow the recommendations of the WISPr guidelines, but are barred from branding 11 their roaming products and services as Wi-Fi Alliance or WISPr compliant. Definition and adoption of 12 various business models and commercial relationships for WISP roaming are at the discretion of individual 13 companies. Specifically, the retail delivery of roaming service to subscribers, including services definition 14 15 and charging principles, roaming tariff plans, billing methods, settlement issues and currency matters, are 16 outside the scope of WISPr.

# 17 Abstract

WISPr was chartered by the Wi-Fi Alliance to describe the recommended operational practices, technical
 architecture, and Authentication, Authorization, and Accounting (AAA) framework needed to enable
 subscriber roaming among Wi-Fi based Wireless Internet Service Providers (WISPs). This roaming
 framework allows using Wi-Fi compliant devices to roam into Wi-Fi enabled hotspots for public access and
 services. User can be authenticated and billed (if appropriate) for service by their Home Entity (such as
 another service provider or corporation).

In order to facilitate compatibility with the widest possible range of legacy Wi-Fi products, it is
 recommended that WISPs or Hotspot Operators adopt a browser-based Universal Access Method (UAM) for
 Public Access Networks. The UAM allows a subscriber to access WISP services with only a Wi-Fi network
 interface and Internet browser on the user's device.

RADIUS is the recommended backend AAA protocol to support the access, authentication, and accounting
 requirements of WISP roaming. This document describes a minimum set of RADIUS attributes needed to
 support basic services, fault isolation, and session/transaction accounting.

- 33 Intellectual Property Disclaimer
- This document entitled "Best Current Practices for Wireless Internet Service Provider (WISP) Roaming" 34 may contain intellectual property of third parties. In some instances, a third party has identified a claim of 35 intellectual property and has indicated licensing terms (See - http://www.wi-fi.org/OpenSection/wispr.asp). 36 In other instances, potential claims of intellectual property may exist, but have not been disclosed or 37 38 discovered. By the publication of the document, the Wi-Fi Alliance does not purport to grant an express or 39 implied license to any intellectual property belonging to a third party that may be contained in this document. The Wi-Fi Alliance assumes no responsibility for the identification, validation, discovery, disclosure, or 40 41 licensing of intellectual property in the document. 42

43	THE WI-FI ALLIANCE MAKES NO WARRANTIES OR REPRESENTATIONS OF NON-
44	INFRINGEMENT, MECHANTABILITY, OR FITNESS FOR A PARTICULAR PURPOSE, EXPRESS OR
45	IMPLIED. ALL SUCH WARRANTIES AND REPRESENTATIONS ARE EXPRESSLY DISCLAIMED.
46	

Users assume the full risk of using the document, including the risk of infringement. Users are responsible
for securing all rights to any intellectual property herein from third parties to whom such property may
belong. The Wi-Fi Alliance is not responsible for any harm, damage, or liability arising from the use of any
content in the document.

B. Anton – Gemtek Systems, Inc.
 B. Bullock – iPass, Inc.
 J. Short – Nomadix, Inc.

# 51 **Table of Contents**

52	1.	Introduction	
53		1.1. Terminology	4
54		1.2. Requirements Specific Language	
55		1.3. Assumptions	7
56	2.	Access Methods	
57		2.1. The Universal Access Method User's Experience	
58		2.2. Logoff Functionality	
59		2.3. HTML/CGI Standardization	
60	3.	Hotspot Operator's Network Architecture	
61		3.1. Public Access Control (PAC) Gateway	
62		3.2. Access Points, SSID, and Hotspot Network Association	
63	4	AAA	11
64		4.1. Accounting Support	
65		4.2. AAA Data Exchange	
66	5.	RADIUS Attribute Support	
67		5.1. Required Standard RADIUS Attributes	
68		5.2. WISPr Vendor Specific Attributes	
69	6.	Security	
70		6.1. Authentication	
71		6.2. Protecting the User's Credentials/Information	
72		6.3. Protecting the User's Traffic/Data	17
73		6.4. Protecting User's Client and Home Entity	
74		6.5. Protecting the WISP Network	
75	7.	References	
76	8.	Acknowledgements	
77	App	opendix A – 802.1x	
78	App	ppendix B – Re-Authentication using PANA	
79	App	ppendix C - Enhancing the User Experience: The Smart Client	
80	App	opendix D – The Smart Client to Access Gateway Interface Protocol	

81

# 82 Table of Figures

83	Figure A: WISP Roaming Overview	3
84	Figure B: Universal Access Method (UAM) User Experience	8
85	Figure C: Authentication and Accounting Process for Roaming 802.1x Users	. 20
86		

## 87 1. Introduction

105 106

107 108

109

110

111

112

113 114

115 116

117

118 119

120

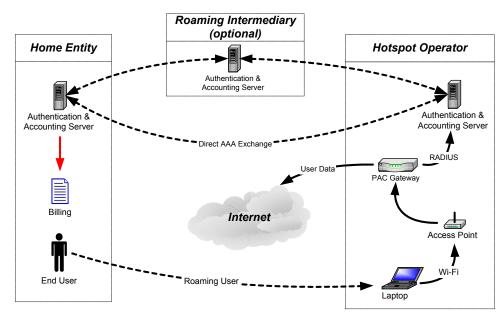
121

122

Since the adoption of the IEEE 802.11b standard in 1999, an increasing number of vendors have used this standard in producing Wi-Fi compliant wireless LAN (WLAN) products. Pioneers of high speed Internet access have built WLAN hotspots (zones of public access). Since it is difficult for a single service provider to build an infrastructure that offers global access to its subscribers, roaming between service providers is essential for delivering global access to customers. Roaming allows enterprises and service providers to enhance their employee connectivity and service offerings by expanding their footprint to include network access at Wi-Fi enabled hot spots.

WISPr was formed by the Wi-Fi Alliance to create recommendations that facilitate inter-network and inter operator roaming with Wi-Fi based access equipment. The dialup Internet roaming protocol selection criteria
 in [RFC2477], addresses the requirements for a roaming standard but does not address the distinct
 differences in access methods and protocol support for Wi-Fi based networks that can utilize existing
 protocols. This document presents the recommended best current practices for enabling WISP roaming.

101
 102 The figure below graphically depicts a generic model for WISP roaming, including necessary functions and participants.
 104



**Figure A: WISP Roaming Overview** 

The participants, and all intermediaries that sit in the AAA flow, must support the recommended AAA attributes. The functional objects/players in the WISP roaming model include:

- Hotspot Operator Operator of Wi-Fi network for public Internet access at hotspots.
- Home Entity –Entity that owns account relationship with the user. The Home Entity must authenticate their user to obtain roaming access at the hotspot. Examples of home entities include WISPs, other service providers, and corporations.
- Roaming Intermediary An optional intermediary that may facilitate AAA and financial settlement between one or more WISPs and Home Entities. Examples of AAA intermediaries include Brokers and Clearinghouses.

Parties that do not directly participate in the AAA framework nor have to directly support the AAA attributes of the Roaming Model:

- User Uses Wi-Fi Roaming at hotspots and has a billing relationship with the Home Entity.
- Content Provider Content providers provide content and applications to the users of the service. The content provider and the Home Entity have a commercial relationship where the content provider takes

123 responsibility to make content accessible to the authorized users, and the Home Entity guarantees the 124 commercial terms (i.e., payment). 125 Hotspot Property Owner - The hotspot property owner typically controls the density of potential • 126 users/customers and provides the Hotspot Operator space for equipment and consumers using the 127 service. If the hotspot property owner is not a Hotspot Operator, it does not participate in the data 128 exchange required to support authentication and accounting for roaming users.

# 129

131

132

133

134

135 136

139

141

142 143

144

145

146 147 148

149

150

151

152

153

154 155

156

157

158 159

160

161

162

163 164

165

166

167

168 169

170

171

172 173

174

175

#### 130 1.1. Terminology

## ~ AAA ~

Authentication, Authorization and Accounting. A method for transmitting roaming access requests in the form of user credentials (typically user@domain and password), service authorization, and session accounting details between devices and networks in a real-time manner.

## ~Clearinghouse~

137 A clearinghouse is a third party that facilitates exchange of authentication and accounting messages between 138 WISPs and home entities, and provides auditable data for settlement of roaming payments. Unlike a broker, clearinghouses do not buy airtime minutes from WISPs for resale, instead providing a trusted intermediary 140 function for implementing roaming agreements made directly between WISPs and home entities. Clearinghouses are typically compensated on a transaction basis for clearing and settlement services.

## ~ *EAP* ~

Extensible Authentication Protocol. A general authentication protocol used by Local and Metropolitan Area Networks that supports various specific authentication mechanisms. EAP is defined in [RFC2284] and used by the IEEE 802.1x Port Based Access Control protocol [8021x].

## ~ Home Entity ~

The entity with which the end-user has an authentication and/or billing relationship. The Home Entity need not be a network provider, but must support the RADIUS functionality required to authenticate and account for usage of their clients that roam. The Home Entity may also be a Hotspot Operator, a service provider that hasn't deployed Wi-Fi access hotspots, an enterprise network, or an independent business entity that the enduser has an account relationship with.

## ~ Hotspot ~

A location that provides Wi-Fi public network access to Wi-Fi enabled consumers. Examples of hotspots include hotel lobbies, coffee shops, and airports.

## ~ Hotspot Operator ~

An entity that operates a facility consisting of a Wi-Fi public access network and participates in the authentication process.

## ~ IEEE 802.11 ~

The Institute of Electrical and Electronic Engineers (IEEE) has developed the 802.11 family of standards for wireless Ethernet local area networks operating in the 2.4 GHz ISM band and the 5 GHz UNII band. The 802.11 standards define the Medium Access Control (MAC) and Physical Laver (PHY) specifications for wireless LANs (WLANs). The 802.11 standards define protocols for both Infrastructure Mode, where all Wireless Stations communicate via at least one Access Point, and Ad-Hoc (peer-to-peer) Mode, where Wireless Stations communicate directly without use of an intervening Access Point. All public and enterprise WLANs operate in the Infrastructure Mode. Further information about the 802.11 family of standards can be found on the IEEE802.11 web site, www.ieee802.org/11/

## ~ *NAI* ~

Network Access Identifier. As defined in [RFC2486], the NAI is the userID submitted by the client during authentication and used when roaming to identify the user as well as to assist in the routing of the authentication request to the user's home authentication server.

176 177

179	~ Public Access Control (PAC) Gateway ~
180	The Public Access Control (PAC) Gateway may be used by Hotspot Operators to provide the access and
181	services control in their Wi-Fi network. The PAC gateway can perform several key functions for the Hotspot
182	Operator in order to support the Universal Access Methodology.
183	
184	~ RADIUS ~
185	An Authentication, Authorization, and Accounting protocol defined by the IETF [RFC2865, RFC2866].
186	
187	~ Roaming ~
188	The ability of an end-user with a Wi-Fi device to use the services of an operator other than the one with
189	which they have an account relationship. Roaming implicitly indicates a relationship between a Hotspot
190	Operator, possibly a Broker, a Home Entity and the end-user, who has an established relationship with the
191	Home Entity.
192	
193	~ Roaming Agent ~
194	A legal entity operating as a representative of a community of Home Entities or Hotspot Operators,
195	facilitating common legal and commercial frameworks for roaming. The agent does not become a party in
196	the roaming agreement between the Home Entities and Hotspot Operators (like Roaming Brokers do) and
197	retains a neutral position with regard to tariffs and service content offered. An agent operates a multilateral
198	roaming model and typically offers multilateral settlement services.
199 200	Describes Broken
200	~ <i>Roaming Broker</i> ~ An entity that provides (global) services for Home Entities and Hotspot Operators by operating as an
201 202	intermediary and trading broadband access between them at a fixed or transactional price (buying and re-
202	selling roaming airtime usage), and performs clearing and settlement services. Brokers may provide
203	centralized authentication services in order to compute and validate the broadband traffic.
204	contrainzed admentication services in order to compute and varidate the oroadband traine.
205	~ Roaming Agreement ~
200	An agreement for access and services between Hotspot Operators, Roaming Intermediaries, and Home
208	Entities. The agreement regulates the exchange of AAA messages that control the delivery of access at a
209	hotspot and also defines the technical and commercial conditions of such access and is a pre-requisite to
210	initiating roaming services.
211	• <b>Bilateral Roaming Agreement</b> : a roaming agreement negotiated directly between two roaming
212	parties.
213	• Multilateral Roaming Agreement: a roaming agreement negotiated between a Home Entity or
214	Hotspot Operator and a roaming agent.
215	
216	~ Roaming (AAA) Intermediary ~
217	An entity in the AAA path between the Hotspot Operator and the Home Entity. The AAA intermediaries
218	could be a clearinghouse, an aggregator, a roaming broker, or a roaming agent.
219	
220	~ Roaming Tariff ~
221	The various charges set by the Hotspot Operator for usage of its network by roaming users.
222	
223	~ Secure Authentication Portal ~
224	A web page where users of the wireless network enter their user credentials to obtain access to the network
225	using an encrypted mechanism.
226	
227	~ Smart Client ~
228	A software solution which resides on the user's access device that facilitates the user's connection to Public
229	Access Networks, whether via a browser, signaling protocol or other proprietary method of access.
230	Universal Access Method (UAM)
231	~ Universal Access Method (UAM) ~ The recommended methodology described in section 2 for providing secure web based service presentment
232 233	The recommended methodology, described in section 2, for providing secure web-based service presentment, authentication authorization and accounting of users is a WISP network. This methodology enables any
233 234	authentication, authorization and accounting of users is a WISP network. This methodology enables any standard Wi Fi enabled TCP/IP device with a browser to gain access to the WISP network.
234 235	standard Wi-Fi enabled TCP/IP device with a browser to gain access to the WISP network.

- authentication, authorization and accounting of users is a WISP network. This methodology enables any standard Wi-Fi enabled TCP/IP device with a browser to gain access to the WISP network.
- 235

236		~ Wi-Fi Alliance ~
237		The Wi-Fi Alliance's mission is to certify interoperability of Wi-Fi <sup>™</sup> (IEEE 802.11) products and to promote
238		Wi-Fi as the global wireless LAN standard across all market segments. For more information on the Wi-Fi
239		alliance, please visit their website, <u>http://www.wi-fi.org/</u> .
240		
241		$\sim Wi-Fi^{TM} \sim$
242		
		A trademark of the Wi-Fi Alliance. This term refers to all Wi-Fi Alliance-certified IEEE 802.11b
243		networking products.
244		
245		~ WISP ~
246		Wireless Internet Service Provider. WISP is a general term that can be a Home Entity allowing their users to
247		roam into a Wi-Fi hotspot or a Hotspot Operator that operates a Wi-Fi based infrastructure for public network
248		access. WISPs may also offer additional services such as location based content and services, Virtual Private
249		Networking (VPN), and Voice over IP (VoIP).
250		
		W/RD-
251		~ WISPr~
252		Wireless Internet Service Provider roaming. A Wi-Fi Alliance Committee established to identify
253		recommended best practices for support of wireless roaming between providers of networks employing Wi-
254		Fi technology.
255	1.2.	Requirements Specific Language
256		Several words in this document are used to signify the requirements to follow the WISPr recommendations.
257		WISPr is not a standards body nor does it have any facility for enforcement. As such, a Requirements
258		Language is necessary, for the purposes of this document, only to convey levels of conviction towards the
259		parameters of the WISPr roaming specification.
260		
261		The Requirements Language refers to the capabilities of standards compliant networking applications and
262		devices to fulfill the intent of the WISPr inter-network roaming specification and not towards the aspect of
263		Wi-Fi hardware compliance. These imperatives are used to communicate where compliance is actually
264		required for interoperation or limit potentially harmful behavior. The intent is not to use these imperatives to
265		impose a particular implementation, but rather to define the recommended best operational practices for the
266		delivery of WISP roaming services.
200 267		denvery of wish roanning services.
		This desument as it relates to these definition of terms to describe the requirements of the WICDs
268		This document, as it relates to these definition of terms to describe the requirements of the WISPr
269		specification, follows the conventions as outlined in [RFC2119]:
270		
271		The key words "MUST", "MUST NOT", "REQUIRED", "SHALL", "SHALL NOT", "SHOULD,
272		"SHOULD NOT", "RECOMMENDED", "MAY", and "OPTIONAL" contained in this document are to be
273		interpreted in the following manner:
274		
275		REQUIRED - This word, or the terms "MUST" or "SHALL", mean the definition is an absolute requirement
276		to follow the WISPr recommendations.
277		
278		MUST NOT – This phrase, or the phrase "SHALL NOT", means the definition is an absolute prohibition to
278		follow the WISPr recommendations.
		follow the wish recommendations.
280		
281		RECOMMENDED – This word, or the adjective "SHOULD", means there may exist valid reasons in
282		particular circumstances to ignore a particular item, but the full implications must be understood and
283		carefully weighed before choosing a different course.
284		
285		NOT RECOMMENDED – This phrased, or the phrase "SHOULD NOT" means there may exist the valid
286		reasons in particular circumstances when the particular behavior is acceptable or even useful, but the full
287		implications should be understood and the case carefully weighed before implementing any behavior
288		described with this label.
289		
289		OPTIONAL – This word, or the adjective "MAY", means that an implementer may choose to include the
290 291		item because a particular business objective requires it or because they feel that it enhances the service while
491 		tem because a particular business objective requires it of because they feel that it emilances the service while

292other implementers may choose to omit the item. An implementation, which does not include a particular293option, MUST be prepared to interoperate with another implementation that does include the option though294with perhaps reduced functionality, and vice-versa.

## 295 1.3. Assumptions

296

297

298

299

308

309

310

This document makes the following assumptions, in no particular order:

- WISPs SHALL utilize Wi-Fi and/or Wi-Fi5 certified networking components.
- All entities involved in roaming must support the RADIUS protocol [RFC2865, RFC2866] and WISPr-defined attributes for exchange of operational and accounting data.
- All issues related to WISP business models are outside the scope of WISPr. Excluded topics include:
   services definitions and selection, roaming relationships, selection of roaming clearinghouses, charging
   models, fees, currencies, settlement methods, billing cycles and anything related to these subjects.
- Established industry standards groups are more suitable to defining inter-standard roaming practices.
   The GSM Association (WLAN Taskforce) and IS-41 (TIA) (EIA/TIA-45 and TR-46 committees) have
   the industry representation and technical expertise required to address inter-standard roaming. WISPr
   will cooperate with these organizations in any future discussions of best practices for inter-standard
   roaming.
  - As new technology and methodologies emerge, WISPr will consider their potential application to WISP roaming.

The deployment of 802.11a wireless LANs does not offer significant technical implications on WISPr because of WISPr's limited dependence on the 802.11 PHY layers. Wi-Fi products (including 802.11a and 802.11b) utilize the same MAC layer. The primary differences between them fall within the PHY layers and include varying data rates, modulation types, and transmission frequencies. These are differences that the implementer must take into account when deploying the wireless LAN.

## 316 2. Access Methods

WISPr recommends the Universal Access Method (UAM) to facilitate WISP roaming. The UAM allows a
subscriber to access WISP services with only an Internet browser and Wi-Fi network interface on the
subscriber device, so that all users, regardless of device type or operating system, can participate in WISP
roaming. The UAM utilizes an Internet browser-based secure Authentication Portal, user credential entry,
and RADIUS AAA. The UAM represents the lowest common denominator for granting access to a WISP
network ensuring that all users can share the same experience.

324 The Universal Access Method may be enhanced by use of a proprietary Smart Client to simplify the user experience. A Smart Client can be used to enhance the subscriber experience by providing features such as a 325 directory listing available public network access hotspots, SSID browsing, automated sign-on or single click 326 launch of additional software (like a remote Virtual Private Network client). These Smart Clients are 327 typically compatible with, and add value over and above the UAM, and are typically provided by the 328 329 subscriber's Home Entity. Home Entities should be mindful that requiring the use of a proprietary Smart 330 Client could restrict network access. As a result, Home Entities must ensure that use of the Smart Client does 331 not preclude roaming using the UAM. 332

The recently introduced IEEE 802.1x standard provides a protocol for authentication and port-based access
control supporting enhanced access security, but has not been widely deployed in public access
environments. Unlike the UAM, the 802.1x access method requires client software on the subscriber device.
Further discussion of the 802.1x authentication method and user experience is provided in Appendix A.

## 337 2.1. The Universal Access Method User's Experience

The user experience in the following section describes a typical user experience at a Wi-Fi public access hotspot using the Universal Access Methodology to control user access. *"A user visits a public hotspot. He boots up his laptop and associates with the local Wi-Fi network by selecting the available network or entering the correct SSID in his Wi-Fi PC Card Configuration Utility. He then starts his browser, which, for the sake of discussion, is configured to load www.yahoo.com as his home*

355

356 357

358 359

360 361

362 363

364

365

366

367

368 369

370

371

372

373

374

375

376 377

378

379 380

381

344page. Instead of the browser loading this home page, it loads a Welcome Page from the Hotspot Operator345that allows the user to login with a username and password. Once authenticated, a Start Page appears from346the Home Entity and the user can access his original home page such as Yahoo. In addition, a smaller347window pops up detailing session information and providing a button which, when clicked, will log him out.348At this time the user can access the Internet via his wireless connection. When the user finishes, he clicks the349aforementioned logout button to disconnect from the network and continues to work on the laptop or shuts350down his laptop and leaves."

The minimum HTML-based logon process and requirements for each page are outlined in the following diagram and sections. A collection of the authentication pages provided by the Hotspot Operator may also be referred to as the Secure Authentication Portal (SAP).

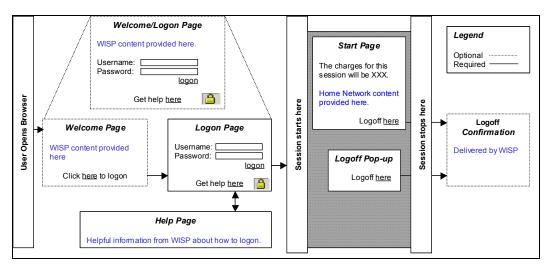


Figure B: Universal Access Method (UAM) User Experience

## Welcome Page

The Welcome Page is an OPTIONAL web page provided by the Hotspot Operator. The Welcome Page is the first page that is presented to the user. The Welcome Page MAY contain local content such as maps, local hotel information, baggage and ticketing information, restaurants, etc. The Logon Page and the Welcome Page may be the same page, but in some cases the Welcome Page may only provide a link to the Logon Page or to other network access-specific pages, such as localized text pages for multi-lingual access instructions. At minimum, a clearly identifiable link to the Logon Page MUST be provided on the Welcome Page.

## Logon page

The secure Logon Page is REQUIRED and is delivered by the Hotspot Operator. This page is made secure by the use of SSL (Secure Socket Layer). At a minimum, the logon page MUST have space to enter the user's credential. The user's credentials are the same across all WISPr-compliant networks, specifically in the format of username@domain, as specified by the Network Access Identifier (NAI) [RFC2486], extended by allowing the use of embedded spaces in the username, prohibiting case translation by any intermediate parties, and used to assist in the routing of the authentication request. Users who are subscribers of the Hotspot Operator (in this case the Hotspot Operator is the user's Home Entity) are NOT REQUIRED to enter a @domain qualifier (NAI) following the username.

## Help Page

382Although the Help Page is REQUIRED, the actual content of the Help Page is at the discretion of the Hotspot383Operator. In order to facilitate the logon process for first time users, information on how to logon in a384roaming environment SHOULD be provided. Additional instructions for new user registration MAY be

385 provided here.

As with the Logon Page, language localization for the Help Page is helpful, but entirely OPTIONAL.

389 **Start Page** 390

386 387

388

403

405

418 419

420 421

422

423

424

425

426

427 428

429 430

431 432

433

434 435

The Start Page functionality is REQUIRED to be supported by the Hotspot Operator, but the Start Page URL address is specified by the Home Entity. Upon successful authentication of a roaming user, the Hotspot Operator MUST redirect the customer to the Home Entity's Start Page as specified in an AAA Vendor Specific Attribute (VSA) transmitted during the user's authorization. If the Home Entity does not provide the Start Page VSA, the Hotspot Operator MAY proceed to the user's originally requested URL (origin server) or a default Hotspot Operator Start Page instead.

The Start Page MAY communicate information to the customer regarding roaming billing, charges that will be incurred as a result of using the service. Roaming users SHOULD be able to cancel the session from this page. An explicit method for logoff MUST be presented on the Start Page to allow for this function. To achieve this, the Hotspot Operator is REQUIRED to specify in an AAA Vendor Specific Attribute (VSA) the explicit Logoff URL for the wireless hotspot the customer is requesting access.

404 Logoff Confirmation Page

406The Logoff Confirmation Page is RECOMMENDED for explicit logoffs and delivered by the Hotspot407Operator. The page is intended to provide confirmation to the customer that they have been logged off and408MAY contain session statistics in regards to the user's closed session.

# 409 2.2. Logoff Functionality

410Both implicit and explicit logoff capabilities are REQUIRED to be provided by the Hotspot Operator, even if411they are not applicable to the local network provider's own billing methods. The reasoning behind this is that412different billing methods will exist from provider to provider. WISPr RECOMMENDS real-time accounting413via the appropriate AAA, including connection, time, and usage based information. Even though the Hotspot414Operator may be billing the Home Entity or customer owner in megabytes and not require the user to logoff,415the customer may be billed in minutes and MUST have the ability to logoff.

416417 It is RECOMMENDED the Home Entity provide an explicit logoff method via the Start page.

# Explicit logoff

A clear method MUST be provided by the Hotspot Operator to allow the user to logoff the visited network. This explicit logoff function SHOULD be delivered in several different ways including, but not limited to:

- 1. A hypertext link from the Start page
- 2. A small popup window that allows the user to click a logoff button
- 3. For PDA users, as an alternate to the popup window, a logoff web page could be bookmarked so the user could return to the page to manually initiate the logoff process

## Implicit logoff

If a user does not explicitly logoff, a session MUST be guaranteed to eventually end. This implicit logoff protects the user in case of a loss of signal or some other failure. It is RECOMMENDED that the user not be required to login again if they reboot their PC or end up losing signal for a short period of time. However, indefinite time out periods are also undesirable because by the nature of the technology, roaming wireless connections do not have a clear indication of termination of connection.

In order to more accurately measure the actual usage on the Hotspot Operator's network a Hotspot Operator
MUST support the idle (or inactivity) timeout specified by the Home Entity in the idle-timeout attribute. If
the idle-timeout attribute is not specified, then the Hotspot Operator should utilize an idle-timeout of no more
than five minutes. The idle period is determined by the elapsed time since the user has last transmitted a
packet, or is no longer accessible on the network. Once this idle-timeout period is reached, the user will have

441 their session automatically terminated and appropriate accounting mechanisms record the end of session. In 442 the case of an idle-timeout, the Acct-Session-Time sent as part of the accounting record should be reduced by 443 the length of the idle-timeout period in order to prevent the user from being overcharged.

445 The Home Entity MAY prohibit indefinite connections by providing a maximum session time available to its roaming customers by specifying a Session-Timeout attribute in the roaming user's profile. A user exceeding 446 447 this time would have his access removed, an account record generated, and would be forced to re-login to 448 gain access.

#### 2.3. HTML/CGI Standardization 449

450 To facilitate connections using a Smart Client, WISPr recommends standardization of the HTML/ASP and CGI mechanisms at the Secure Authentication Portal (SAP), the combination of the pages described in the 451 previous section. It is understood there are a wide variety of implementations of Login Pages and providers 452 who wish to implement a Smart Client must know the vendor and method at the hotspot for the SAP. 453 454 However, if a Hotspot Operator is creating a unique Authentication Portal Logon Page or modifications to 455 the Logon Page are made, care should be taken to consider the following WISPr recommendations:

- Form Post data variables for collecting the user credential should be in the form of "username" and 456 "password" whenever possible. As part of the username, users will be logging into the Home Entity 457 using an NAI to identify the user's home authentication server. The use of the NAI will extend the 458 459 "username" significantly. In accordance with the Network Access Identifier specification in 460 [RFC2486], devices that handle NAI's, such as the Secure Authentication Portal in this case, MUST support an NAI length (username) of at least 72 characters. 461
- Use of standardized URLs is RECOMMENDED. When creating Logon and Logout functions, use of 462 • a consistent naming convention and CGI implementation network-wide will help facilitate the 463 464 identification and passing of user credential information directly to the SAP by a Smart Client without 465 the need for the user to manually type in his/her credentials. All login data requirements should be 466 presentable to the hotspot in a single URL.

#### 467 3. **Hotspot Operator's Network Architecture**

As outlined in Section 2 above, the Universal Access Method enables public access connectivity to the 468 469 Hotspot Operator's network while allowing users to retain a billing relationship with their Home Entity. To support the Universal Access Method, a Hotspot Operator must provide Wi-Fi connectivity and support 470 several key Public Access Control functions as described below. 471

#### 472 3.1. Public Access Control (PAC) Gateway

- 473 The Public Access Control (PAC) Gateway may be used by Hotspot Operators to provide the access and 474 services control in their Wi-Fi network. The PAC gateway can perform several key functions for the Hotspot Operator in order to support the Universal Access Methodology. The primary PAC gateway functions may 475 476 include:
  - **IP** Address Management •
- Home Page Redirection 478 •
  - Authentication and SSL Support •
  - Authorization •
- 481 Accounting •

477

479

480

482

483

484

485

- Access Control •
- **VPN** Support •
- Mail Support •
  - Authentication Testing Facility •

487	The PAC gateway is a logical entity, and is not necessarily a distinct network component. A range of
488	hardware and software configurations can deliver the functions of the PAC entity, such as:
489	• A stand-alone networking device.

- 490 As an integrated software gateway function of another networking device such as an Access Point or 491 router. or 492
  - As a distributed array of such devices in a "hybrid" network architecture.

## 493 3.2. Access Points, SSID, and Hotspot Network Association

494Various methods have been established for facilitating the association of the user's station with the Hotspot495Operator's Wi-Fi Access Point. The minimum requirement for association with an Access Point in the496Universal Access Method is knowledge of the Hotspot Operator's network SSID. Incorrect selection of the497SSID may result in a confusing user experience and a failure to logon. Currently, manual configuration of498the Wi-Fi station with the correct SSID or "browsing" the SSID beacons are the preferred methods of SSID499determination.

## Client Settings

To allow for easy configuration and association with the Hotspot Operator's network when roaming, WISPr strongly recommends that clients set their devices to disable WEP. Since the over-the-air link is completely insecure, WISPr strongly recommends the use of a VPN or other security measures to ensure the privacy of data.

WISPr recommends that clients who may utilize a private WEP key should be informed of the requirement to disable their WEP configuration to access a roaming network. It should be made clear that any private WEP information may be lost in doing so, therefore it is highly recommended that the user note this key (often up to 13 characters for 128-bit WEP encryption) so it may be replaced after the user leaves the Hotspot and returns to his/her "private" environment.

## SSID

Users who are unfamiliar with the configuration utilities provided by their Wi-Fi NIC manufacturer and are not comfortable with manually setting the required SSID value should be encouraged to set their SSID to "ANY" as supported by their Wi-Fi Configuration Utility. Use of "ANY" allows the user's station to automatically associate with the "nearest" Wi-Fi network without the need for the user to configure their NIC manually with the correct SSID. Implementation of this form of Wi-Fi network association support varies by Wi-Fi NIC manufacturer.

If ANY is used to automatically associate with Wi-Fi networks as they are encountered, users should be cautioned to be cognizant of the network login pages of the available Wi-Fi networks before transmitting account information. Users should be encouraged to maintain an awareness of the networks to which their station associates with and should never attempt to login or transmit their user credential (NAI) to unknown networks.

Furthermore, Wi-Fi Internet Service Providers and card manufacturers should consider the following SSID issues:

- Each Hotspot Operator SHOULD consider using a unique SSID to differentiate their Access Point from other available Wi-Fi networks by incorporating the Hotspot Operator's name as part of the identifier (e.g., "ACMEWISP\_NewarkAirport") as described as part of the Location-Name AAA Attribute.
- Inclusion of the SSID in beacon transmissions and response to the broadcast SSID (read as "wildcard SSID") in probe request frames from a client (as required by the 802.11 standard) is RECOMMENDED for all Hotspot Operator access points to allow for SSID browsing and implicit Wi-Fi network associations by the user client station's OS or Wi-Fi Configuration Utility software.

## **4.** AAA

RADIUS is the preferred AAA protocol for Wi-Fi roaming. As other protocols become available for
 deployment, WISPr will review the technology and make recommendations. Regardless of the access
 method used, the RADIUS protocol is used between entities to coordinate roaming between service partners.

543 Given the importance of AAA to inter-WISP roaming, WISPr seeks to clearly identify the critical aspects of 544 AAA that must be considered for a Wi-Fi roaming framework:

- Protection of the user's Identity and credentials
- Proper implementations and practices to support Accounting
- RADIUS protocol compliance

555

569

570

571

572 573

574

575 576

577

594

595

- RADIUS attribute support
  - Informational WISPr RADIUS attributes for WISP roaming

## 550 4.1. Accounting Support

551 Specific WISP business practices related to roaming, clearinghouse, settlement and billing are not within the 552 scope of WISPr. However, the minimum technical requirements specified here are required to provide the 553 exchange of the necessary accounting data between Hotspot Operators, Intermediaries, and Home Entities to 554 assure the integrity of billing and settlement processes.

Vendors, Hotspot Operators, and Intermediaries SHOULD NOT implement partial AAA solutions (e.g. only
 provide authentication and authorization with no accounting). Public Access methods that do not provide
 complete RADIUS session accounting SHOULD NOT be used in Public Access Networks unless combined
 with the Universal Access Methodology for AAA or other manner to record usage durations in an acceptable
 fashion.

## 561 4.2. AAA Data Exchange

The Hotspot Operator MUST provide the Home Entity with all generated RADIUS/AAA authorization and
 accounting messages, including any interim accounting messages.

565 This document makes no requirements on the transmission path of the AAA data. The AAA data can be sent 566 on the public Internet, over a segregated private network link, or isolated within VPN tunnels. The choice of 567 transmission path is decided on a bilateral basis between operators of the RADIUS/AAA servers. 568

## Exchange Cycle

Real-time delivery of RADIUS/AAA data is REQUIRED. The RADIUS/AAA accounting messages are the basic usage telemetry that allow all service providers to monitor and measure usage of their subscribers. The real-time delivery of RADIUS/AAA accounting messages is necessary and sufficient to support any usage based business model, including Prepaid or Debit card services.

## AAA Data Exchange Integrity

Hotspot Operators and Roaming Intermediaries should strive for 100% reliability of AAA message delivery.
Experience has shown that 99.9% reliability of AAA message delivery should be routinely achievable under
high traffic conditions.

582 All parties along the transmission path of the AAA data should exercise care in the engineering of the 583 communication links and the capacity of the RADIUS/AAA servers. It is a common fallacy that the reliance 584 on the UDP protocol for transporting RADIUS/AAA data is the cause of RADIUS message loss. The 585 RADIUS protocol employs its own data retransmission strategy for ensuring that packets are delivered reliably over lossy communication paths. Service providers need to exercise care in properly selecting the 586 587 retransmission parameters appropriate for the bandwidth, path error, and path congestion characteristics 588 between RADIUS/AAA servers. Undersized RADIUS/AAA servers are a common cause for the loss of 589 RADIUS messages. Undersized RADIUS/AAA servers can reliably receive a RADIUS message and then 590 lose the message internally as its internal resources are overwhelmed by traffic. Service providers should 591 characterize the capability of their RADIUS/AAA servers so that they can anticipate and prevent conditions 592 that lead to RADIUS message loss in the servers. 593

## Support for Interim Accounting Messages

596Support for RADIUS Interim Accounting Messages is RECOMMENDED to minimize the impact of a lost597session start or stop message. It is RECOMMENDED that the Hotspot Operator support generation of598interim accounting messages at time intervals set by the Home Entity's RADIUS server. The interval for599RADIUS Interim Accounting Messages establishes the minimum measurable interval of usage. If the final600RADIUS Accounting Message is lost, the RADIUS Interim Accounting Message limits the maximum601amount of measured service delivered without supporting accounting data is limited by the RADIUS Interim

602Accounting Message interval. [RFC2869] recommends that the interim accounting interval SHOULD NOT603be smaller than 600 and careful consideration should be given to its impact on network traffic. This interval604is considered sufficient to support many WLAN applications.

606 Archiving of Accounting Data

608 In order to facilitate usage audits and charging reconciliation, the parties at both ends of a RADIUS link SHOULD maintain a log of RADIUS messages exchanged. Complete records of raw RADIUS message data 609 610 SHOULD be archived for the same periods and with the same care as invoice and accounting data. The archived data must be readily available on request, but need not be accessible on-line. Local laws determine 611 612 the required storage time for billing-related accounting information. For example, most European countries 613 require 1-year storage of invoicing and billing data. In the United States, cellular carriers are required to keep call detail and roamer settlement records for 7 years, and cellular clearinghouses keep settlement 614 615 summary reports for 7 years.

## 616 5. RADIUS Attribute Support

617RADIUS attributes provide for the critical handling of session control, accounting information, and potential618implementation of real-time services. As such, Hotspot Operators and Roaming Intermediaries should619support the broadest possible set of RADIUS attributes for various services, even though those services are620not offered on their networks (i.e., TCP-Clear for legacy support, Session-Timeout for pre-paid Internet621access and EAP for wireless security). To prevent loss of data and/or services failure, all Roaming622Intermediaries or RADIUS proxy systems are REQUIRED to support the RADIUS Attributes specified in623the following section.

## 624 5.1. Required Standard RADIUS Attributes

625It is RECOMMENDED that Hotspot Operators implement all RADIUS v1 attributes from 1-88 in addition to626supplementary attributes for control of specific NAS functions. At a minimum, WISPr REQUIRES the627following standard RADIUS attributes be supported for purposes of basic services, fault isolation, and628session/transaction accounting:

629

605

Desire 1 Attacher 4		T	Auth	Auth	Acctg	
Required Attribute	#	Туре	Req	Reply	Req	Comment
User-Name	1	String	Х		Х	User enters full NAI
User-Password	2	String	Х			
NAS-IP-Address	4	Ipaddr	Х		Х	IP Address of the Access Gateway
Service-Type	6	Integer	Х			Must be set to Login (1)
Framed-IP-Address	8	Ipaddr	Х		Х	IP Address of the User
Reply-Message	18	String		Х		Text of reject reason if present
State	24	String	Х	Х		
Class	25	String		Х	Х	
Session-Timeout	27	Integer		Х		Forced logout once timeout period reached (seconds)
Idle-Timeout	28	Integer		Х		Implicit logout inactivity timeout period (seconds)
Called-Station-ID	30	String	X		Х	This field should contain the MAC address or other information identifying the Access Gateway
NAS-ID	32	String	Х		Х	
Acct-Status-Type	40	Integer			Х	1 = Start, $2 = $ Stop, $3 = $ Interim Update
Acct-Delay-Time	41	Integer			Х	Delay (seconds) between Acctg Event and when Acct-Req sent (doesn't include estimated network transit time)
Acct-Input-Octets	42	Integer			Х	
Acct-Output-Octets	43	Integer			Х	
Acct-Session-ID	44	String	Х	Х	Х	
Acct-Session-Time	46	Integer			Х	Call duration in seconds (already compensated for idle timeout)
Acct-Input-Packets	47	Integer			Х	

<b>Required Attribute</b>	#	Туре	Auth Reg	Auth Reply	Acctg Req	Comment
Acct-Output-Packets	48	Integer			Х	
Acct-Terminate-Cause	49	Integer			Х	1 = Explicit Logoff, 4 = Idle Timeout, 5 = Session Timeout, 6 = Admin Reset, 9 = NAS Error, 10 = NAS Request, 11 = NAS Reboot
NAS-Port-Type	61	Integer	Х		Х	15 = Ethernet, 19 = 802.11
Acct-Interim-Interval	85	Integer		Х		Interval (seconds) to send accounting updates

## 630 CHAP-Password

631 CHAP password is not possible with the protocol described above, as there is no challenge-response phase 632 between the client and the access gateway. For this reason, the access gateway does not initiate CHAP in the 633 *Access-Request* message; therefore, the *CHAP-Password* field should not be used.

## 634 NAS-Identifier

635The NAS-Identifier MAY be set to a pre-agreed value identifying the access gateway. NAS-Identifier is the636preferred attribute for location identification when NAS-IP-Address cannot be used for this purpose. When637present, NAS-Identifier MUST be included in both Access-Request and Accounting-Request packets.

## 638 Idle-Timeout

639The Idle-Timeout field included in the Access-Accept must be used to set the amount of time the user is640allowed to stay idle before being disconnected. When the user is disconnected due to an Idle-Timeout, the641following Accounting-Request message must have the Acct-Session-Time reduced by the length of the Idle-642Timeout in order to prevent the user from being overcharged.

## 643 NAS-Port-Type

644 Both the *Access-Request* and *Accounting-Request* must include the *NAS-Port-Type*. The Access Gateway 645 may distinguish between Ethernet (15) and 802.11 (19) when they are present at the same venue.

## 646 5.2. WISPr Vendor Specific Attributes

647 WISPr RECOMMENDS the implementation of certain Vendor Specific Attributes (VSA). The VSA values are intended to provide the Home Entity and/or Broker with information such as the user's location to 648 649 facilitate back-end processing of transaction data as well as to provide service-level information. WISPr has obtained an IANA Private Enterprise Number (PEN) of 14122 that is registered to the Wi-Fi Alliance, which 650 will be used to pass Vendor-Specific attributes for use with broadband roaming services and can be utilized 651 by various vendors and providers who wish to support WISPr functionality. Any other proprietary Vendor-652 Specific attributes should be propagated through the roaming network. Vendor-Specific attributes, which 653 654 should receive specific handling, are detailed below.

WISPr Vendor Specific			Auth	Auth	Acctg	
Attributes	#	Туре	Req	_Reply_	Req	Comment
Location-ID	1	String	Х		Х	Hotspot Location Identifier
Location-Name	2	String	Х		Х	Hotspot Location and Operator's Name
Logoff-URL	3	String	Х			URL for user to perform explicit logoff
Redirection-URL	4	String		Х		URL of Start Page
Bandwidth-Min-Up	5	Integer		Х		Minimum Transmit Rate (b/s)
Bandwidth-Min-Down	6	Integer		Х		Minimum Receive Rate (b/s)
Bandwidth-Max-Up	7	Integer		Х		Maximum Transmit Rate (b/s)
Bandwidth-Max-Down	8	Integer		Х		Maximum Receive Rate(b/s)
Session-Terminate-Time	9	String		Х		YYYY-MM-DDThh:mm:ssTZD
Session-Terminate-End-Of-	10	Integer		Х		Flag zero or one indicating termination
Day						rule.
Billing-Class-Of-Service	11	String		Х		Text string indicating service type.

656 657 WISPr Network Location information is to be delivered in the WISPr-Location-ID and WISPr-Location-658 Name attributes. The intent of this requirement is to provide the information regarding the user's location 659 and connection that is required by the Hotspot Operator and Home Entity for the purposes of facilitating 660 billing processes. WISPr RECOMMENDS a consistent usage of VSAs split between a standardized set of VSA for billing and others to be used as a generic variable content Text Location Identifier. 661 662 663 ~ Location-ID ~ 664 A Location-ID value SHOULD be included in the Access-Request and Accounting-Request packet. This 665 666 *Location-ID* MUST be configurable for each hotspot location and be of the form: isocc=<ISO Country Code>,cc=<E.164 Country Code>,ac=<E.164 Area Code>, 667 network=<SSID/ZONE> 668 669 Example: 670 "isocc=us,cc=1,ac=408,network=ACMEWISP NewarkAirport" 671 672 ~ Location-Name ~ 673 674 The name of the Hotspot Operator and a textual description of the location SHOULD be included in the 675 Access-Request and Account-Request packet. This value MUST be configurable for each access gateway and 676 be of the form: 677 <HOTSPOT OPERATOR NAME>, <Location> 678 Example: 679 "ACMEWISP, Gate 14 Terminal C of Newark Airport" 680 681 ~ Redirection-URL ~ 682 683 The Access-Accept packet MAY include a Redirection-URL; this is the URL of the Start Page that the user's 684 browser is directed to after authentication. When this value is present, the user's browser should be directed to the indicated URL. This will allow the Home Entity to control the user's experience. 685 686 687 ~ Logoff-URL ~ 688 The Access-Request packet MUST include a Logoff-URL. This value is presented to allow the Home Entity 689 to provide a link on their Start Page for the user to Logoff. 690 691 692 ~ Bandwidth-Max-Up and Bandwidth-Max-Down ~ 693 694 These attributes specify the maximum rate at which that corresponding user is allowed to transmit (Up) and 695 receive (Down) data. Since the user may be connected to the hotspot via local LAN connection that has 696 higher bandwidth than the available WAN bandwidth out of that hotspot, when specified, the hotspot should throttle down the amount of data the user can transmit and/or receive. 697 698 699 ~ Bandwidth-Min-Up and Bandwidth-Min-Down ~ 700 701 These attributes specify the minimum guaranteed rate at which bandwidth should be reserve for the user to 702 transmit (Up) and receive (Down) data. Support for guaranteed end-to-end Quality of Service (QoS) is 703 currently not available but being reserved for the future use and is currently only enforced for the traffic 704 flowing through that specific hotspot location. 705 706 ~ Session-Terminate-Time ~ 707 708 The Session-Terminate-Time VSA indicates the time when the user should be disconnected from the 709 network. The field is a text string formatted according to ISO 8601 format YYYY-MM-DDThh:mm:ssTZD. 710 If the TZD is not included, the user should be disconnected at the time specified in local time. For example, a 711 disconnect on 18 December 2001 at 7:00 PM Universal Coordinated time would be formatted as "2001-12-712 18T19:00:00+00:00". A disconnect request for midnight local time on the same day would be formatted

717 718

719

720

721

723

724 725

726

727

729

730

731 732

733

734

735

736

737

745 746

747

748

713 "2001-12-18T00:00:00". If the Session-Terminate-Time is included, the Session-Terminate-End-Of-Day 714 VSA should not be sent. This attribute should be treated as an explicit logoff.

~ Session-Terminate-End-Of-Day ~

The Session-Terminate-End-Of-Day VSA is an integer flag of either zero or one indicating whether the user's connection should be terminated at the end of its billing day. If a specified billing day is not provided, this field should be ignored. This attribute should be treated as an explicit logoff.

#### ~ Billing-Class-Of-Service ~ 722

The Billing-Class-Of-Service is a free-form text field. It is intended to indicate service variations that would require different charges even though they occurred at the same hotspot. The contents of the field should be negotiated between the Home Entity or Roaming Intermediary and the Hotspot Operator and may indicate, for example, the difference between service obtained in a hotel room versus service obtained in the lobby or conference room

#### 728 6. Security

WISPr REQUIRES that Hotspot Operators conform to a minimum level of security in regards to the promotion and support of the following security considerations:

- Authentication of the User and the Hotspot Operator •
- Protecting the User's Credentials and Information •
- Protecting the User's Data •
  - Protecting the User's Station •
  - Protecting the WISP Networks •

738 This section describes the areas vulnerable to attack and special consideration that should be taken when using the Universal Access Method. Different characteristics and challenges for protecting the user's 739 740 credentials from attack are addressed in Appendix A: 802.1x.

#### 741 6.1. Authentication

742 The Hotspot Operator MUST provide a way for a user to authenticate the network as well as a way for a 743 network to authenticate the user. In other words, mutual authentication MUST be supported: 744

- In order for the network to authenticate the user, username and password is used.
- In order for the user to authenticate the Hotspot Operator, the Login Page MUST use SSL and MUST utilize a certificate for that page so the user's browser can check if the server's Fully Qualified Domain Name (FQDN) is valid before the user enters their username and password.

749 The ability for the user to authenticate the Hotspot Operator is important for web-based user authentication 750 where a user's login attempt may be redirected to a rogue Authentication Portal that can obtain username and 751 password information. WISPr RECOMMENDS that the Hotspot Operator use Public Key Infrastructure (PKI) certificate-based authentication using HTTPS (HTTP over SSL). In this case, the Hotspot Operator 752 753 should obtain its server certificate issued by a trusted 3rd-party Certificate Authority that performs strict 754 verification process (i.e., Class 3 authentication) against the Hotspot Operator before issuing the certificate. This provides a way to find out the legal entity of the Hotspot Operator if an identity theft occurs. 755

#### 756 6.2. Protecting the User's Credentials/Information

757 The Wi-Fi Internet Service Provider MUST protect the User Credential when presented at an Authentication Portal. When using Universal Access or browser-based solutions and the user is expected to enter his User 758 759 Credential into a Authentication Portal, the web URL handling the transmission of the request to the AAA infrastructure MUST be protected, (e.g. SSL, SSH, HTML MD5 Hash, MD5 Challenge). For example, the 760 Logon Page should utilize SSL so the username and password when submitted via the Web Browser are 761 762 encrypted and protected. This mandatory requirement protects both the user and the Hotspot Operator from 763 account "identity theft" and session hijacking.

- 765 To protect the user name and password from being intercepted at any link between RADIUS entities, it is RECOMMENDED that service providers use IPSEC or other VPN technology to protect the RADIUS 766 767 messages between RADIUS servers. Although RADIUS accounting messages are protected from 768 modification by the message authentication attribute, the use of IPSEC or other VPN technology can be used 769 to hide the contents of the RADIUS accounting message if desired.
- 771 It should be noted that even if IPSEC or other VPN technology is used, a service provider could only be sure 772 that the RADIUS message is protected between the sending service provider and the receiving service 773 provider. The sending service provider may not be able to assure to their users that the third-party receiving 774 service provider will similarly protect the RADIUS traffic as it is forwarded to other third-parties. 775
- 776 To prevent the user's identity from theft by a malicious Hotspot Operator, third-party, or system 777 administrator (such as the case if the username and password was stored in a log file at the AAA Server or 778 access gateway), it is possible for the user to use an anonymous username from their Home Entity (e.g., 779 anonymous@MyHomeEntity.com) and use a one-time-password that could also be hashed or encrypted with the users identity that only the Home Entity could identify. The use of one-time passwords also protects the 780 781 users who otherwise could use a simple password that is vulnerable to dictionary attacks. 782
- 783 These and additional security concerns are being addressed with more advanced security protocols and will 784 be revisited as appropriate technologies (like 802.1x) become more widely available.

#### 785 6.3. Protecting the User's Traffic/Data

## WEP

786

797

798

799

801

802

803 804

770

- 787 Due to the current limitations in WEP implementations, such as the requirement of a static WEP key be 788 assigned to the access point and configured in each user's client, WEP is not useful for public access 789 networks. When technologies and methods for dynamic WEP key assignment (such as 802.1x) become more 790 widely available and supported in users clients, WISPr will revisit the support of WEP as part of its 791 recommendations. Instead, SSL is used to encrypt and protect the user's credentials during the authentication 792 phase and the user can utilize VPN software to protect subsequent traffic/data. 793
- 794 Fluhrer, Mantin, and Shamir have described WEP limitations that have been further validated by AT&T Labs 795 [ATT]. As per AT&T recommendations on the implementation of WEP for Hotspot Operators, WISPr 796 concurs with their conclusions:
  - Assume that the link layer offers no security.
  - Use higher-level security mechanisms such as IPSEC and SSH for security, instead of relying on WEP. •
  - Treat all systems that are connected via 802.11 as external. Place all access points outside the firewall. •
- 800 Assume that anyone within physical range can communicate on the network as a valid user. Keep in • mind that an adversary may utilize a sophisticated antenna with much longer range than found on a typical 802.11 PC card.

## VPN Software

805 It is highly RECOMMENDED that Home Entities promote the use of Virtual Private Network software by their users to protect the privacy of all sensitive over-the-air data and Internet transactions. Use of VPN 806 software combined with a Secure Authentication Portal offsets any actual or implied limitations of WEP 807 808 security. In accordance with the Universal Access Method, the use of VPN Software is not required in order 809 for the user to access the hotspot's content or services, authenticate himself with a Hotspot Operator, gain 810 Internet access, or utilize Home Entity services.

#### 6.4. Protecting User's Client and Home Entity 811

- 812 It is highly RECOMMENDED that all users of WISP networks to install and employ Personal Firewall software. Personal Firewalls protect the user's station from WLAN-based attacks and exploits. 813 814
- 815 It is highly RECOMMENDED to all users of WISP networks to install and employ Virus Protection agents 816 and programs to protect against WLAN-based exposure to other infected devices and hand carrying the problem back to the Home Entity or private network. 817

#### 818 6.5. Protecting the WISP Network 819 It is highly RECCOMENDED that all WISP networks employ basic firewall protections and/or security 820 methods, either on the network facilities or on the access devices themselves, to protect against intrusion and internet-based Denial-of-Service attacks. 821 822 823 WISP roaming networks should consider their policies on SMTP restrictions and "spam" protections as it 824 relates to their user's roaming services. If a Home Entity protects their SMTP services to known IP address, 825 other means for providing mail services to roaming customers must be considered. Use of the Hotspot Operator's SMTP server by roaming users is generally acceptable when identification is pre-arranged. 826 827 Proper DNS resolution of all DHCP addresses is RECOMMENDED to facilitate the identification of remote 828 network transactions by a Home Entity and its services. 829 7. References 830 [8021x] Congdon, P., Aboba, B., Moore, T., Palekar, A., Smith, A., Zorn, G., Halasz, D., Li, A., Young, A., Roese, J., "IEEE 802.1x RADIUS Usage Guidelines", IETF Internet Draft, July 831 832 2001. 833 [ATT] AT&T Labs, "Using the Fluhrer, Mantin, and Shamir Attack to Break WEP", TD-4ZCPZZ, 834 www.cs.rice.edu/~astubble/wep/, August 6, 2001. 835 [RFC2119] Bradner, S., "Key words for use in RFCs to Indicate Requirement Levels", IETF RFC 2119, March 1997. 836 Blunk, L. and Vollbrecht, J., "PPP Extensible Authentication Protocol (EAP)", IETF RFC 837 [RFC2284] 2284, March 1998. 838 839 [RFC2477] Aboba, B. and Zorn, G., "Criteria for Evaluating Roaming Protocols", IETF RFC 2477, January 1999. 840 841 [RFC2486] Aboba, B., Beadles, M., "The Network Access Identifier", IETF RFC 2486, January 1999. [RFC2865] Rigney, C., Willens, S., Rubens, A., Simpson, W., "Remote Authentication Dial In User 842 843 Service (RADIUS)", IETF RFC 2865, June 2000. [RFC2866] Rigney, C., "RADIUS Accounting", IETF RFC 2866, June 2000. 844 845 [RFC2869] Rigney, C., Willats, W., and Calhoun, P., "RADIUS Extensions", IETF RFC 2869, June 846 2000. 847 8. Acknowledgements 848 Thank you to the Wi-Fi Alliance board for your insight and patience. 849 850 Many of the definitions and terms contained in this document have been integrated from various IEEE and IETF resources. Thank you IEEE and IETF for providing such a wealth of online information! 851 852 Participating Wi-Fi Alliance Committee Members 853 854 855 Thank you to the participating WISPr members. Group document writing is no easy task. We learned a lot 856 from each other. 857 The following list details the Wi-Fi Alliance membership in attendance of at least one WISPr meeting during 858 the development of this document: 859 860 • AMD 861 • Agere Systems 863

Airwave Wireless, Inc. 864 
 Askey Computer Corp.

865	<ul> <li>Atheros Communications</li> </ul>	884	<ul> <li>Microsoft Corporation</li> </ul>
866	Cisco Systems	885	Mobilestar Network Corporation
867	• Colubris Networks, Inc.	886	NEC Corporation
868	• Compaq	887	Nokia Networks
869	Dell Computer Corporation	888	• Nomadix, Inc.
870	• Enterasys Networks	889	Nortel Networks
871	• Excilan	890	• NTT
872	Fiberlink Communications	891	• Philips
873	Funk Software	892	• Proxim, Inc.
874	• Gemtek Systems, Inc.	893	• Sprint PCS
875	• GRIC Communications, Inc.	894	• Symbol
876	HereUare Communications, Inc.	895	• Telia
877	Illuminet	896	• Toshiba
878	Intel Corporation	897	TSI Telecommunication
879	Interlink Networks, Inc.	898	Services, Inc.
880	Internik (Vetworks, Inc.	899	• TTS-Linx
881	• iPass, Inc.	900	Wayport
882	<ul><li>Jungo Networks</li></ul>	901	Woodside Networks
883	Lucent Technologies	901	• Woodside Hetworks
902	• Eucent reenhologies		
903	WISPr Contact Information		
904	WIST Conduct Information		
905	The following individuals may be contacted	in regards to W	ISPr or this document.
906			
907	Butch Anton (WISPr Chair)		
908	Gemtek Systems, Inc.		
909	Email: <u>butch@butch.net</u>		
910			
911	Blair Bullock (WISPr Vice-Chair)		
912	iPass, Inc.		
913	Email: <u>bbullock@ipass.com</u>		
914			
915	Joel Short (WISPr Vice-Chair)		
016			

- 915 916
- Nomadix, Inc. Email: jshort@nomadix.com 917

#### Appendices 918

920 WISPr has considered several "forward-looking" technologies that may, in the future, be useful in WISP 921 roaming. Some of these technologies and protocols are simple enhancements to the base-line 922 recommendations; others are in still in the early stages of development, while some (such as IEEE 923 802.1X) are substantially complete but are not widely deployed. As such, it is impossible to make 924 distinct recommendations for the implementation of these technologies and so consideration of these 925 technologies has been placed in the appendices to follow. WISPr is committed to further exploring new 926 technologies and protocols as they emerge and evaluating the issues surrounding future WISPr 927 implementations. In order for an appendix to be formally adopted as an official WISPr recommendation 928 and moved into the main body of this document, new and substantial evidence must be introduced to 929 qualify the technology as having positive field experience in a WISP implementation as it applies to 930 roaming.

#### 931 Appendix A – 802.1x

932 933 934

935

936

937

938

939

940

941 942

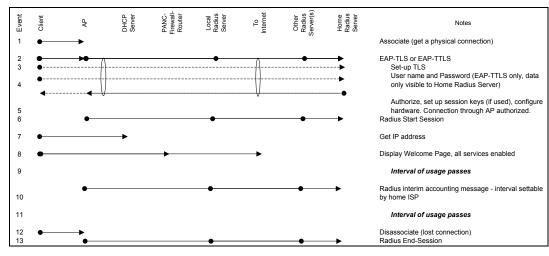
943 944

919

## Access Method User Experience

"The user starts his laptop (either from boot up or a resume) and provides the 802.1x networking client with a username, a credential, and the Hotspot Operator's SSID. The wireless networking client manages the connection to the Hotspot Operator and establishes networking service through an existing user account. The networking client automatically starts up the users welcome page specified by the AAA server. When the user is finished, he simply disconnects from the wireless network explicitly through the wireless networking client or by simply shutting down his laptop. Either action will result in immediate disconnect of his session."

When 802.1x authentication methods are used, the user service is controlled by the AP. See the figure below, "Figure D: Authentication and Accounting Process for Roaming 802.1x Users."





947

Figure C: Authentication and Accounting Process for Roaming 802.1x Users

948 Event 1, 2, 3: The access process will begin with the client and AP negotiating the use of an EAP 949 authentication method. In this example, the user is configured for the use of EAP-TLS or EAP-TTLS. In 950 both cases, TLS is used to authenticate the home RADIUS server. This is essential, as the user has a 951 preexisting established business (trust) relationship with their Home Entity. This step is protected from unwanted interactions with the local RADIUS server or any other intermediary RADIUS server.

- Event 3: If the Home Entity wishes to use EAP-TLS to authenticate users, each user must have their own certificate.
- Event 4: If the Home Entity wishes to use EAP-TTLS to authenticate users, the client provides the user
  name and password protected by the TLS record phase. The use of the TLS record phase is equivalent to
  the use of SSL for protecting web pages. Only the Home Entity is able to receive the user name and
  password. This step is protected from unwanted interactions with the local RADIUS server or any other
  intermediary RADIUS server.
- 963Event 5: On successful authentication, the home RADIUS server authorizes the AP to provide a964connection to the client and can also provide a session specific WEP key and configure the AP with an965interval to change the WEP key. If this change occurs at sub-second intervals, WEP is resistant to966known WEP attack. It is only at this step that the client has a network connection.
- 968 Event 6: The AP acknowledges the service authorization with a RADIUS Accounting-Request message
  969 containing an Acct-Status-Type Attribute with the Value field set to "Start" (1). This starts the timing of
  970 the user's session.
  971
- 972 Event 10: The AP should generate a RADIUS Accounting-Request message containing an Acct-Status973 Type Attribute with the Value field set to "Interim-Update" (3) at intervals specified by the home
  974 RADIUS server in Event 5. When generated by the AP, this periodic accounting is created without the
  975 overhead of additional authentication messages.
  976
- 977 Event 12, 13: The AP should generate a RADIUS Accounting-Request message containing an Acct978 Status-Type Attribute with the Value field set to "Stop" (2) when the user's client disconnects
  979 (disassociates) from the AP. This provides an accurate measure of the connection duration. If the user's
  980 disconnection is due to interference or a weak signal, a new authentication process is started when a
  981 connection is reestablished.

## **802.1x** Considerations

The credentials required during the 802.1x Authentication and Accounting Process described above will depend to the authentication method selected by the user or as required by the Home Entity. The following issues should be considered:

## First Time User

The user will be required to install an 802.1x networking client to use the 802.1x authentication methods. It is expected that the 802.1x client will be (a) provided as part of the networking driver when they purchase an 802.11b adapter, (b) provided as part of the "dialer" from their Home Entity, (c) purchased separately, or (d) provided as part of their operating system. Initially, it is expected that some WISPs will be distributing the 802.1x clients to simplify identifying affiliate Hotspot Operators and making the appropriate SSID entry.

# Authentication methods

It is RECOMMENDED that the Home Entity select either 802.1x/EAP-TLS or 802.1x/EAP-TTLS. 802.1x/EAP-TTLS can be used if the users are being authenticated with user names and passwords or 802.1x/EAP-TLS can be used if certificates are used to authenticate the user.

1003Both methods have the identical technical requirements of the networking hardware, of the RADIUS1004protocols, and of any RADIUS servers that may exist between the Hotspot Operator and the Home1005Entity. The distinction between EAP-TLS and EAP-TTLS are handled by the user's wireless1006networking client and the Home Entity's RADIUS server, both managed by the Home Entity.1007

1016

1017

1018 1019

1020 1021

1022

1023

1024 1025

1026

1035 1036

1037 1038

1039

1040

1041

1042

1043 1044

1045

1008The choice of EAP-TLS or EAP-TTLS does affect the user's experience. The use of EAP-TLS1009requires the Home Entity to distribute certificates to each individual user. The use of the certificate and1010the safe keeping of the user's private key will depend of the vendor of the wireless client. In the case1011of EAP-TTLS, individual user certificates are not required. Instead, EAP-TTLS allows the use of1012passwords, tokens or other legacy authentication methods. The passwords and tokens may be the same1013ones in use for dial-up Internet roaming.

By encrypting the full NAI (user's identification), EAP-TTLS disrupts services that depend on the ability of a broker to count the number of unique NAI's serviced. Other third-party services that rely on user identification for policy enforcement and service selection will also be disrupted.

## Welcome Pages

If specified by the RADIUS/AAA server, the 802.1x-networking client automatically launches the browser to display the welcome page. Since the RADIUS/AAA server may determine the Welcome Page URL, a rich range of welcome pages can be matched to the user's service preferences.

## Logoff Functionality

1027 The Hotspot Operator and the Home Entity require a means to measure the time the user is connected 1028 to the network. It is REQUIRED that the 802.1x hardware use RADIUS accounting messages to report 1029 the subscriber usage. Usage is then automatically reported with RADIUS start sessions at the 1030 completion of a successful authentication and a RADIUS stop session marks a disconnect (802.11b 1031 disassociate). The end of a session can be triggered by (a) user explicitly logging off through their 1032 wireless client, (b) a disconnect triggered by a maximum connection timer at the access, (c) a 1033 disconnect triggered by a exceeding the inactivity time limit at the access point, or (d) a loss of 1034 connection by the client going out of range.

## Automatically Establishing a Connection

It is possible to automatically manage the connection process without user intervention. In general, a higher degree of automation is viewed as an improvement of the user's experience. However, there are a few areas that need careful consideration: (a) will the user be confronted with unexpected usage charges, (b) in a location with more than one Hotspot Operator, will the right Hotspot Operator be selected, and (c) how to prevent unauthorized network usage if the user's laptop is stolen.

## Support for Protocol Extensions

1046If the roaming user is to utilize the 802.1x access method, the hotspot operator must support the 802.1x1047access method and the entire AAA infrastructure including the Hotspot Operator, Roaming1048Intermediaries, and Home Entities MUST support implementation of RADIUS/EAP protocol1049extensions [RFC2869], including EAP messaging as a RADIUS proxy attribute, as part of the AAA1050infrastructure. Guidelines for implementing RADIUS functionality over 802.1x and 802.11 solutions1051have been discussed in detail by various IETF working groups [8021x].

## 1052 Appendix B – Re-Authentication using PANA

1053 Requirements for Re-Authentication using PANA

10541055Connection hijacking may be used not only to impersonate a user by taking over their connection while1056they're active (a user may leave without performing explicit logout), but also after they leave, an1057unscrupulous provider may seize that connection and hold it open in order to increase billing time. In1058order to prevent connection hijacking, periodical re-authentication with mutual authentication SHOULD1059be performed when performing usage-based accounting. In addition, the periodic re-authentication1060SHOULD be performed locally between client and the network, if the re-authentication is performed

1061	with a short internal (e.g., less than 5 minutes) in order not to increase AAA signaling traffic exchanged
1062	in the core network. The periodic re-authentication can also be used for detection of client
1063	disconnection. The following Working Group exists the IETF (Internet Engineering Task Force) to
1064	develop a new protocol:
1065	
1066	~ PANA ~
1067	(Protocol for carrying Authentication for Network Access), which is able to support such a periodical
1068	and local re-authentication capability. One of the possible PANA usage scenarios is described as
1069	follows.
1070	
1071	• The client obtains IP address via DHCP.
1072	
1073	<ul> <li>The client performs PANA with the hotspot network. PANA carries EAP message as does</li> </ul>
1074	PPP and 802.1X.
1075	
1076	The EAP message carried in PANA message is extracted at the hotspot network and passed
1077	to the RADIUS entity. Similarly, the EAP message created by the Home Entity and
1078	carried in the RADIUS message is extracted at the hotspot network and passed to PANA
1079	entity.
1080	
1081	Some EAP algorithm such as EAP-GSS-IAKERB and EAP-SRP supports, in addition to
1082	authentication, distribution of a session key that is created by the Home Entity to the client.
1083	A copy of the session key is also distributed from the Home Entity to the hotspot via
1084	RADIUS.
1085	
1086	<ul> <li>Based on the session key temporarily shared between the client and hotspot, PANA re-</li> </ul>
1087	authentication is periodically performed between them without going all the way back to
1088	the Home Entity.
1089	
1090	Note that the PANA solution can work even for a browser client if the PANA software is written in
1091	JAVA script and the client downloads the script from the hotspot via HTTP and runs it.
1092	Appendix C – Enhancing the User Experience: The Smart Client
1093	The Universal Access Method enables a wireless user with an ordinary web browser to log in and use the
1094	network of an arbitrary Hotspot Operator. However, the UAM User's Experience described in the
1095	Access Method section depends heavily upon the user presiding over the login process to make
1096	decisions, click buttons, and manually enter credentials into web pages. There are many situations
1097	where this amount of user interaction is undesirable. 802.1x promises to greatly simplify this process in
1098	the future, but few client platforms currently support 802.1x. Therefore, it is important to define how a
1099	more simplified and seamless user experience can be achieved based on current client platforms.

- 1101If a WISP creates a customized client, that client can automatically configure the SSID, login to the1102WISP's network, and access other WISP-specific services without user intervention. Such a customized1103client can provide a "one click" experience to the user. However, if a customized client roams onto1104another WISP's network, it is unlikely to work correctly. Many "tacit" assumptions about how to log in1105to the Home Entity's network may be invalid on the WISP.1106
- 1107The solution to this problem is for WISPs to adopt common mechanisms to support a Smart Client1108capable of "one click" login to arbitrary WISP networks. There are two viable approaches for defining1109such mechanisms. One possibility is to define separate login mechanisms from the Universal Access1110Method, using whatever protocols are deemed appropriate. Another possibility is to use the same1111Universal Access Method mechanisms but to programmatically drive use of those mechanisms on the1112user's behalf. In other words, the Smart Client would use the same HTTP interface as an interactive user1113would. Because current practice already supports the Universal Access Method, WISPr recommends the

1114 latter approach. 1115

1116

1117

1118

1119

1120 1121

1122 1123 1124

1125

1126

1127

# Given that the Smart Client will use the UAM HTTP interface, there are some additional architectural choices to be made. Since the user is not available to guide navigation through the login pages, the Smart Client must be configured to understand the structure of the login process to complete it successfully. There are at least three possibilities:

- WISPs adopt a single common login process using standard, universal login and logout URLs that the WISP automatically redirects onto its site-specific URLs.
- WISPs standardize the login process but publish WISP-specific login and logout URLs. The Smart Client becomes responsible for obtaining and using the correct URL for the WISP. This in turn requires the Smart Client to be able to discover the identity of the WISP prior to login.
- The Smart Client extracts descriptive data from the welcome and/or login pages. It subsequently uses that information to configure and direct its login process. Such descriptive data would likely be encoded in XML and advertised through a reference on the welcome and/or login page. The XML protocol is specified in The Smart Client to Access Gateway Interface Protocol Appendix.

## 1132 Appendix D – The Smart Client to Access Gateway Interface Protocol

## 1133 Client Integration

1134This appendix discusses the third of the suggested UAM HTTP interfaces discussed in the Smart Client1135Appendix, allowing the Smart Client and Access Gateway to negotiate authentication URLs. This1136interface is implemented through the use of client-initiated, secure HTTP message exchanges. TCP1137connections are requested to ports 80 and 443 unless otherwise indicated. HTTP version 1.0 is specified1138due to its simplified header formats.

1140The following interaction diagrams represent the access procedure protocol from the perspective of the1141Smart Client.

## 1142 Login Request: Successful Case

1143	Client	Gateway	AAA		
1144		>		1.	Arbitrary http GET
1145	<			2.	Redirect Login URL
1146		>		3.	POST credentials
1147			>	4.	Auth request
1148		<		5.	Auth reply - accept
1149	<			6.	Success Notification
1150			>	7.	Start accounting
1151		<		8.	Acknowledgment
1152					
1153					Internet Access Enabled
1154					
1155		>		9.	GET Logoff URL
1156			>	10	. Stop accounting
1157		<		11	. Acknowledgment
1158	<			12	. Logoff Notification

1159 Login Request: Successful Case With Proxy Reply

1160	Client	Gateway	ААА
1161		>	1. Arbitrary http GET
1162	<		2. Proxy reply
1163			(NextURL, delay then resend)

1164 1165 1166 1167 1168 1169 1170 1171 1172 1173 1174 1175 1176 1177 1178	<   >   <>   >	<pre>3. Http GET to NextURL 4. Redirect Login URL 5. POST credentials 6. Auth request 7. Auth reply - accept 8. Success Notification 9. Start accounting 10. Acknowledgment Internet Access Enabled 11. GET Logoff URL 12. Stop accounting 13. Acknowledgment 14. Logoff Notification</pre>
1179	Login Request: Successful Case Wit	th Polling
1180	Client Gateway AAA	
1181	>	1. Arbitrary http GET
1182	<	2. Redirect Login URL
1183		
1184	>   >   >	4. Auth request
1185	<	5. Auth Pending
1186	>	6. GET to polling URL
1187	<	7. Auth pending, delay then refresh
1188	<	8. Auth reply - accept
1189		9. GET to polling URL
1190	<	10. Success Notification
1191		
1192	<	11. Start accounting 12. Acknowledgment
1193	· · · · · · · · · · · · · · · · · · ·	
1194		Internet Access Enabled
1195	_	
1196	>	13. GET Logoff URL
1197	>	14. Stop accounting
1198	<	15. Acknowledgment
1199		Logoff Notification
		-
1200	Login Request: Reject	
1201	Client Gateway AAA	
1202	>	1. Arbitrary http GET
1203	<	2. Redirect Login URL
1204	>	3. POST credentials
1205		4. Auth request
1206		5. Auth reply - reject
1207		6. Failure Notification
1208	Login Request: Reject With Polling	
1209	Client Gateway AAA	
1210	>	1. Arbitrary http GET
1211	<	2. Redirect Login URL
1212	>	3. POST credentials
1213	>	4. Auth request
1214	<	5. Auth Pending
1215	>	6. GET to polling URL

1216	<	7. Auth pending, delay then refresh
1217	<	8. Auth reply - reject
1218	>	9. GET to polling URL
1219	<	10. Reject Notification
1220		

## **Protocol Specifics**

The Smart Client to Access Gateway protocol is implemented using XML. Presently, no assumption of standardized URLs is made. Rather, the protocol depends on using URL Redirection. Most access gateways already provide a redirect mechanism for users attempting to access the network via a web browser. Because most browsers do not yet have XML support, it is likely that the access gateway is returning an HTML page. In order to implement the XML protocol, the gateway may implement one of the following options:

- Embed all XML tags within an HTML comment to prevent interpretation by the web browser.
- Embed XML tags on the redirect page in HTML comments which redirect the Smart Client to a URL which implements a true XML protocol.

Due to the inherent weaknesses in present implementations of WEP, SSL is used to protect the subscriber's authentication credentials. In order to further protect the subscriber from rogue access points, it is necessary to have a well-defined certificate at the access gateway that the client can verify.

The protocol messages include a proxy notification message. This is not included in the protocol description, but identified, as some access gateways require it.

All messages from the access gateway to the client will contain both response codes and message types.

The message types shall be one of the following values:

Message Type	Message Meaning
100	Initial redirect message
110	Proxy notification
120	Authentication notification
130	Logoff notification
140	Response to Authentication Poll
150	Response to Abort Login

## The response code shall be one of the following values:

Response Code	Response Meaning
0	No error
50	Login succeeded (Access ACCEPT)
100	Login failed (Access REJECT)
102	RADIUS server error/timeout
105	Network Administrator Error: Does not have RADIUS enabled
150	Logoff succeeded
151	Login aborted
200	Proxy detection/repeat operation
201	Authentication pending
255	Access gateway internal error

1257

1270

# 1248 Smart Client HTTP GET to ORIGIN SERVER

1249 The Smart Client shall perform an HTTP GET to a valid roaming site to initiate the access sequence.

When the client system is already authorized for access at the access gateway, the gateway shall pass the HTTP GET through to the connected public network and return no special response. This behavior is also required whenever a subscriber attempts access using the Smart Client while already authorized for access as a result of accepting the local terms and conditions on the access location web site (i.e., the user agreed to the standard service agreement for service at the access site and the authorized service period has not yet elapsed).

1258If the subscriber should navigate to the terms & conditions page on the web site at the access location1259while authorized for access via the Smart Client, the access gateway shall deliver a generic "you are1260already logged in" or other appropriate rejection in response to an authorization attempt.1261When the client device is not currently authorized for access, the access gateway shall return an HTTP1262redirect (302) status message or an META HTTP-EQUIV="REFRESH" message. It is also possible for1263the access gateway to return a proxy message in reply to the initial HTTP GET operation. This will be1264covered in more detail below.

## 1265 Redirect

1266When a redirect message is returned it shall contain both the address and the access procedure1267identification for login and logout as described in the table below. The information shall be contained1268within a valid HTML message, delimited appropriately with the <HTML> and </HTML> tags. The1269HTML message may contain other valid HTML message elements (e.g., HEAD, BODY, etc.).

Required Information name	Field format/value
Access procedure	<accessprocedure> {Procedure Version} </accessprocedure>
Location Identifier	<accesslocation> {Location ID} </accesslocation>
Location Name	<locationname> {User readable location name} </locationname>
Login URL	<loginurl> https://<site login="" specific="" url=""> </site></loginurl>
Abort Login URL	<abortloginurl> https://<site login="" specific="" url=""> </site></abortloginurl>
Message Type	<messagetype> 100 </messagetype>
Response	<responsecode> {Response Code data} </responsecode>

1271 1272

1273

1274

1275

1276

1277

1278 1279

1280

The location identifier specified uniquely identifies the device through which the access will occur. If this ID is a characteristic of the physical device, replacement of the device could modify the ID received from the access location. Accordingly, any device swaps should be reported to participating roaming network providers. This should be identical to the Location-ID vendor-specific attribute that is part of the *Authentication Request*.

The Smart Client can use the LocationName to describe to the user the location being connected to.

When all required parameters are not present, an internal malfunction of the access gateway shall be assumed and the Smart Client shall behave as though an internal gateway response code was received.

The *AbortLoginURL* is used by the client to inform the access gateway that some error has occurred during the login process. When this is received by the access gateway, every attempt should be made to abort the session cleanly and to never generate an accounting record.

{response code} shall be one of the values listed in the following table:

Response Code	Response Message
0	No error
105	Network Administrator Error: Does not have RADIUS enabled
255	Access Gateway internal error

## **Proxy**

When a proxy message is returned it may contain an optional Delay parameter. The proxy message should only occur in response to either the initial HTTP GET at login, or to the initial HTTP GET to the LogoffURL. The information may be contained within a valid HTML message, delimited appropriately with the <HTML> and </HTML> tags. The HTML message may contain other valid HTML message elements (e.g., HEAD, BODY, etc.).

Information name	Field format/value	Required/ Optional
Message	<messagetype></messagetype>	Required
Туре	110	
Response	<responsecode></responsecode>	Required
	{Response Code data}	
Next URL	<nexturl></nexturl>	Optional
	http:// <site specific="" url=""></site>	_
Delay in	<delay></delay>	Optional
seconds	{Number of seconds data}	<u>`</u>

When all required parameters are not present, an internal malfunction of the access gateway shall be assumed and the Smart Client shall behave as though an access gateway internal error response code was received.

When it receives the proxy message, the smart client should sleep for the number of seconds specified in the Delay parameter (none if it is not present) and then resend the HTTP GET. Note: The proxy message may occur multiple times.

If the optional <NextURL> is present, then the Smart Client should replace the URL it is using for the HTTP GET messages to this new URL. It is possible for this URL to be updated on each successive Proxy message. The last known value will be used if no <NextURL> is present in a given Proxy Message.

1310	
1311	{response code} shall be one of the values listed in the following table:
1312	

Response	Response Message
Code	

200 Proxy detection/repeat operation

## 1313 Authentication

1314The authentication phase of the protocol shall consist of an authentication request POST operation by the1315Smart Client followed by a HTTP 200 or HTTP 302 reply by the access gateway.

## 1316 Authentication Request

The Smart Client shall send a secure HTTP POST operation to the login URL returned in the Redirect message. Since the post will be using https, it should be assumed that port 443 would be used if not specified otherwise as part of the LoginURL.

The POST parameters shall be as follows:

- UserName: the full user id including appropriate clearinghouse routing prefixes
- **Password**: the user's password
- **Button**: form button identifier
- OriginatingServer: the URL of the server to which the activation GET operation was directed

Field name	Field naming/format specification	Required/ Optional
User name input field	name="UserName" max size="128"	Required
Password input	name="Password" max size="128"	Required
Button Identifier	name="button" content="Login"	Required
Form Name	Name="FNAME" content="0" (numeral zero)	Required
Origin Server	Name="OriginatingServer" content={original server GET URL}	Required

1327

1317

1318

1319 1320

1321 1322

1323

1324

1325

1326

## 1328 Authentication Reply

1329The access gateway shall return an HTTP 200 meta refresh or HTTP 302 redirect reply to the1330authentication request. The reply shall contain an XML segment with the fields described in the table1331below. The information may be contained within a valid HTML message, delimited appropriately with1332the <HTML> and </HTML> tags. The HTML message may contain other valid HTML message1333elements (e.g., HEAD, BODY, etc.).

1334 Information name Fiel Message Type <Me </P

Information name	Field format/value	Required/ Optional
Message Type	<messagetype> 120</messagetype>	Required
Response	<responsecode> {Response Code Data} </responsecode>	Required
Reply Message	<pre><replymessage>    {Reply Message Text} </replymessage></pre>	Optional
Login results URL	<pre><loginresultsurl>     https://<site login="" specific="" url="">     </site></loginresultsurl></pre>	Optional
Logoff URL	<pre><logoffurl>     https://<site logoff="" specific="" url="">     </site></logoffurl></pre>	Optional*

The *LogoffURL* must be present in the authentication reply if the Response (response code) is "Login succeeded". It may contain session specific information if required by the access gateway.

1339

1340 1341 *{response code}* shall be one of the values listed in the following table:

Response	Response Meaning
Code	
50	Login succeeded (Access ACCEPT)
100	Login failed (Access REJECT)
102	RADIUS server error/timeout
201	Authentication pending
255	Access Gateway internal error

1342

1343

1344 1345

1346

The optional "*ReplyMessage*" returns text to the client that is taken from the RADIUS attribute *Reply-Message*. This allows the AAA server to provide a human readable reason for rejecting an authentication request.

1347The access gateway may choose to block on the authentication request and reply immediately to the user1348if the time-to-authenticate is expected to be low. Alternatively, if there are many concurrent1349authentication requests and/or the time-to-authenticate is very high, the gateway may choose to1350immediately return an "Authentication Pending" message causing the client to poll.

1351
1352 If the authentication reply is "Authentication Pending" (response code 201) then the Smart Client will
1353 begin polling the access gateway for the authentication results. This requires the inclusion of the optional
1354 "LoginResultsURL" in the authentication reply message.

# 1355 Authentication Results Polling

1356If the authentication reply message returned "Authentication pending" then the client will enter the1357authentication-polling phase. The authentication-polling phase of the protocol shall consist of a series of1358HTTPS GET operations by the Smart Client followed by HTTP 200 or HTTP 302 replies by the access1359gateway. This implements an optional polling mechanism that allows the access gateway to optimize1360resources.

# 1361 Authentication Poll

1362The client shall send a secure http GET to the "LoginResultsURL" that was returned in the1363authentication reply message. Since the post will be using https, it is assumed that port 443 will be used1364unless specified otherwise as part of the URL.

# 1365 **Response to Authentication Poll**

1366The access gateway shall return an HTTP 200 meta refresh or HTTP 302 redirect reply to the1367authentication results poll. The reply shall contain an XML segment with the fields described in the table1368below. The information may be contained within a valid HTML message, delimited appropriately with1369the <HTML> and </HTML> tags. The HTML message may contain other valid HTML message1370elements (e.g., HEAD, BODY, etc.).1371

Information name	Field format/value	Required/ Optional
Message	<messagetype></messagetype>	Required
Туре	140 	

Response	<responsecode></responsecode>	Required
	{Response Code Data}	
Reply	<replymessage></replymessage>	Optional
Message	{Reply Message Text}	
Delay in	<delay></delay>	Optional
seconds	{Number of seconds data}	
Logoff URL	<logoffurl></logoffurl>	Optional
-	https:// <site logoff="" specific="" url=""></site>	-

1373 1374

1375

1376

1377 1378 The LogoffURL must be present in the response to authentication poll if the response (response code) is "Login succeeded". It may contain session specific information if required by the access gateway.

*{response code}* shall be one of the values listed in the following table:

Response Code	Response Meaning
50	Login succeeded (Access ACCEPT)
100	Login failed (Access REJECT)
102	RADIUS server error/timeout
201	Authentication pending
255	Access Gateway internal error

## 1379

1380 If the authentication is complete, then the response to the authentication poll will contain the
1381 authentication results. If not (response code 201), then it will request the client to delay for the number
1382 of seconds specified in the "Delay" field and then resend the HTTP GET to the "LoginResultsURL".

## 1383 Abort Login

1384In the event that a protocol problem has occurred during the login process, the client will make a GET1385operation to the abort login URL followed by a HTTP 200 or HTTP 302 reply by the access gateway.

## 1386 Abort Login Request

1387To abort a login, the Smart Client shall send a HTTP GET operation to the AbortLoginURL returned in1388the initial redirect message.

## 1389 Abort Login Reply

1390The access gateway shall return an HTTP 200 meta refresh or HTTP 302 redirect reply to the abort login1391request. The reply shall contain an XML segment with the fields described in the table below. The1392information may be contained within a valid HTML message, delimited appropriately with the <HTML>1393and </HTML> tags. The HTML message may contain other valid HTML message elements (e.g.,1394HEAD, BODY, etc.).1395

Information name	Field format/value	Required/ Optional
Message Type	<messagetype> 150</messagetype>	Required
1,100		

Response	<responsecode></responsecode>	Required
	{Response Code Data}	
Logoff URL	<logoffurl></logoffurl>	Optional*
-	https:// <site logoff="" specific="" url=""></site>	-

1399

1400 1401 1402

1403

The *LogoffURL* must be present in the abort reply if the Response (response code) is "Login succeeded". It may contain session specific information if required by the access gateway. The connection should not be terminated in this case. If the client wishes to terminate the connection then it will send a logoff request to the logoff URL.

{response code} shall be one of the values listed in the following table:

Response Code	Response Meaning
50	Login succeeded (Access ACCEPT)
151	Login aborted
255	Access Gateway internal error

1404

# 1405 Logoff

1406The logoff phase of the protocol shall consist of a GET operation to the logoff URL by the Smart Client1407followed by a HTTP 200 or HTTP 302 reply by the access gateway.

# 1408 Logoff Request

1409To initiate a logoff, the Smart Client shall send a HTTP GET operation to the Logoff URL returned in1410either the authentication reply or authentication poll reply message.

# 1411 Logoff Reply

1412The access gateway shall return an HTTP 200 meta refresh or HTTP 302 redirect reply to the logoff1413request. The reply shall contain an XML segment with the fields described in the table below. The1414information may be contained within a valid HTML message, delimited appropriately with the <HTML>1415and </HTML> tags. The HTML message may contain other valid HTML message elements (e.g.,1416HEAD, BODY, etc.).

Information name	Field format/value	Required/ Optional
Message Type	<messagetype>130</messagetype>	Required
Response	<responsecode>{Response Code Data}</responsecode>	Required

1418

1417

1419

1420 1421 {response code} shall be one of the values listed in the following table:

Response	Response Meaning
Code	
150	Logoff succeeded
255	Access Gateway internal error

1422

# 1423 XML Schema

```
1424<?xml version="1.0" encoding="UTF-8"?>1425<xs:schema xmlns:xs="http://www.w3.org/2001/XMLSchema"</td>1426elementFormDefault="qualified" attributeFormDefault="unqualified">
```

1427	<xs:element name="WISPAccessGatewayParam"></xs:element>
1428	<xs:complextype></xs:complextype>
1429	<xs:choice></xs:choice>
1430	<pre><xs:element name="Redirect" type="RedirectType"></xs:element></pre>
1431	<pre><xs:element name="Proxy" type="ProxyType"></xs:element></pre>
1432	<pre><xs:element <="" name="AuthenticationReply" pre=""></xs:element></pre>
1432	type="AuthenticationReplyType"/>
1433	<pre><xs:element <="" name="AuthenticationPollReply" pre=""></xs:element></pre>
1435	1 1
1435	type="AuthenticationPollReplyType"/>
1430	<pre><xs:element name="LogoffReply" type="LogoffReplyType"></xs:element> </pre>
	<pre><xs:element name="AbortLoginReply" type="AbortLoginReplyType"></xs:element> </pre>
1438	
1439	
1440	
1441	<xs:simpletype name="AbortLoginURLType"></xs:simpletype>
1442	<xs:restriction base="xs:anyURI"></xs:restriction>
1443	
1444	<xs:simpletype name="NextURLType"></xs:simpletype>
1445	<xs:restriction base="xs:anyURI"></xs:restriction>
1446	
1447	<xs:simpletype name="AccessProcedureType"></xs:simpletype>
1448	<xs:restriction base="xs:string"></xs:restriction>
1449	
1450	<xs:simpletype name="AccessLocationType"></xs:simpletype>
1451	<pre><xs:restriction base="xs:string"></xs:restriction></pre>
1452	
1453	<pre><xs:simpletype name="LocationNameType"></xs:simpletype></pre>
1454	<xs:restriction base="xs:string"></xs:restriction>
1455	
1456	<xs:simpletype name="LoginURLType"></xs:simpletype>
1457	<pre><xs:restriction base="xs:anyURI"></xs:restriction></pre>
1458	
1459	<pre><xs:simpletype name="MessageTypeType"></xs:simpletype></pre>
1460	<pre><xs:restriction base="xs:integer"></xs:restriction></pre>
1461	
1462	<pre></pre>
1463	<pre><xs:restriction base="xs:integer"></xs:restriction></pre>
1464	
1465	<pre></pre>
1465	
1460	<pre><xs:restriction base="xs:string"></xs:restriction> </pre>
1468 1469	<xs:simpletype name="LoginResultsURLType"></xs:simpletype>
	<pre><xs:restriction base="xs:anyURI"></xs:restriction></pre>
1470	
1471	<xs:simpletype name="LogoffURLType"></xs:simpletype>
1472	<xs:restriction base="xs:anyURI"></xs:restriction>
1473	
1474	<xs:simpletype name="DelayType"></xs:simpletype>
1475	<xs:restriction base="xs:integer"></xs:restriction>
1476	
1477	<xs:complextype name="RedirectType"></xs:complextype>
1478	<xs:all></xs:all>
1479	<xs:element name="AccessProcedure" type="AccessProcedureType"></xs:element>
1480	<xs:element name="AccessLocation" type="AccessLocationType"></xs:element>
1481	<xs:element name="LocationName" type="LocationNameType"></xs:element>
1482	<xs:element name="LoginURL" type="LoginURLType"></xs:element>
1483	<xs:element name="AbortLoginURL" type="AbortLoginURLType"></xs:element>
1484	<xs:element name="MessageType" type="MessageTypeType"></xs:element>
1485	<xs:element name="ResponseCode" type="ResponseCodeType"></xs:element>
1486	
1487	
1488	<xs:complextype name="ProxyType"></xs:complextype>
1489	<xs:all></xs:all>

```
1490
                      <xs:element name="MessageType" type="MessageTypeType"/>
1491
                       <xs:element name="ResponseCode" type="ResponseCodeType"/>
1492
                       <xs:element name="NextURL" type="NextURLType" minOccurs="0"</pre>
1493
                                                                       maxOccurs="1"/>
1494
                      <xs:element name="Delay" type="DelayType" minOccurs="0"</pre>
1495
                                                                   maxOccurs="1"/>
1496
                    </xs:all>
1497
                  </xs:complexType>
1498
                  <xs:complexType name="AuthenticationReplyType">
1499
                    <xs:all>
1500
                       <xs:element name="MessageType" type="MessageTypeType"/>
                      <xs:element name="ResponseCode" type="ResponseCodeType"/>
1501
1502
                      <xs:element name="ReplyMessage" type="ReplyMessageType"</pre>
1503
                                   minOccurs="0" maxOccurs="1"/>
1504
                      <xs:element name="LoginResultsURL" type="LoginResultsURLType"</pre>
1505
                                   minOccurs="0" maxOccurs="1"/>
1506
                      <xs:element name="LogoffURL" type="LogoffURLType"</pre>
1507
                                   minOccurs="0" maxOccurs="1"/>
1508
                    </xs:all>
1509
                  </xs:complexType>
1510
                  <xs:complexType name="AuthenticationPollReplyType">
1511
                    <xs:all>
                       <xs:element name="MessageType" type="MessageTypeType"/>
1512
1513
                       <xs:element name="ResponseCode" type="ResponseCodeType"/>
                      <xs:element name="ReplyMessage" type="ReplyMessageType"</pre>
1514
1515
                                   minOccurs="0" maxOccurs="1"/>
1516
                      <xs:element name="Delay" type="DelayType"</pre>
1517
                                   minOccurs="0" maxOccurs="1"/>
1518
                      <xs:element name="LogoffURL" type="LogoffURLType"</pre>
1519
                                   minOccurs="0" maxOccurs="1"/>
1520
                    </xs:all>
1521
                  </xs:complexType>
1522
                  <xs:complexType name="LogoffReplyType">
1523
                    <xs:sequence>
1524
                      <xs:element name="MessageType" type="MessageTypeType"/>
1525
                       <xs:element name="ResponseCode" type="ResponseCodeType"/>
1526
                    </xs:sequence>
1527
                  </xs:complexType>
1528
                  <xs:complexType name="AbortLoginReplyType">
1529
                    <xs:sequence>
1530
                       <xs:element name="MessageType" type="MessageTypeType"/>
1531
                       <xs:element name="ResponseCode" type="ResponseCodeType"/>
1532
                       <xs:element name="LogoffURL" type="LogoffURLType"</pre>
1533
                                   minOccurs="0" maxOccurs="1"/>
1534
                    </xs:sequence>
1535
                  </xs:complexType>
1536
                </xs:schema>
```

1537 Examples

1541

1542

1543 1544

1545

1546

1547

1548

1549

The messages documented in this section are associated with their *originator*, either client or Access
 Gateway.

```
Authentication Procedure Activation [client] to port 80 at arbitrary IP address (xxx.yyy.zzz.eee)
GET / HTTP/1.0<CR><LF><CR><LF>
```

```
Activation - Redirect Reply
```

```
<?xml version="1.0" encoding="UTF-8"?>
<WISPAccessGatewayParam
    xmlns:xsi="http://www.w3.org/2001/XMLSchema-instance"
    xsi:noNamespaceSchemaLocation="http://www.acmewisp.com/WISPAccessGatewa
yParam.xsd">
```

1550	<redirect></redirect>
1551	<accessprocedure>1.0</accessprocedure>
1552	<accesslocation>12</accesslocation>
1553	<locationname></locationname>
1554	ACMEWISP,Gate_14_Terminal_C_of_Newark_Airport
1555	
1556	<loginurl>http://www.acmewisp.com/login/</loginurl>
1557 1558	<abortloginurl></abortloginurl>
1559	http://www.acmewisp.com/abortlogin/ 
1560	<pre>100</pre>
1561	<responsecode>0</responsecode>
1562	
1563	
1564	
1565	Activation - Proxy Reply
1566	xml version="1.0" encoding="UTF-8"?
1567	<wispaccessgatewayparam< th=""></wispaccessgatewayparam<>
1568	<pre>xmlns:xsi="http://www.w3.org/2001/XMLSchema-instance"</pre>
1569	xsi:noNamespaceSchemaLocation=
1570	"http://www.acmewisp.com/WISPAccessGatewayParam.xsd">
1571 1572	<proxy></proxy>
1572	<messagetype>110</messagetype> <nexturl>http://www.acmewisp.com/proxypoll</nexturl>
1575	<responsecode>200</responsecode>
1575	<delay>5</delay>
1576	
1577	
1578	۰. ۲
1579	Authentication Request [client] via SSL
1580	POST /process HTTP/1.0
1581	
1582	<cr><lf><cr><lf></lf></cr></lf></cr>
1583	button=Login&UserName=WISP1/joseph@company.com&Password=xxxxx&FNAME=0&Orig
1584	<pre>inatingServer=http://xxx.yyy.zzz.eee/</pre>
1584 1585	
1584	<pre>inatingServer=http://xxx.yyy.zzz.eee/</pre>
1584 1585 1586 1587	<pre>inatingServer=http://xxx.yyy.zzz.eee/ <cr><lf> Authentication Reply (Login Successful)</lf></cr></pre>
1584 1585 1586 1587 1588	<pre>inatingServer=http://xxx.yyy.zzz.eee/ <cr><lf></lf></cr></pre>
1584 1585 1586 1587 1588 1588	<pre>inatingServer=http://xxx.yyy.zzz.eee/ <cr><lf> Authentication Reply (Login Successful) <?xml version="1.0" encoding="UTF-8"?> <wispaccessgatewayparam< pre=""></wispaccessgatewayparam<></lf></cr></pre>
1584 1585 1586 1587 1588 1589 1590	<pre>inatingServer=http://xxx.yyy.zzz.eee/ <cr><lf> Authentication Reply (Login Successful) <?xml version="1.0" encoding="UTF-8"?> <wispaccessgatewayparam< th=""></wispaccessgatewayparam<></lf></cr></pre>
1584 1585 1586 1587 1588 1589 1590 1591	<pre>inatingServer=http://xxx.yyy.zzz.eee/ <cr><lf> Authentication Reply (Login Successful) <?xml version="1.0" encoding="UTF-8"?> <wispaccessgatewayparam< th=""></wispaccessgatewayparam<></lf></cr></pre>
1584 1585 1586 1587 1588 1589 1590 1591 1592	<pre>inatingServer=http://xxx.yyy.zzz.eee/ <cr><lf> Authentication Reply (Login Successful) <?xml version="1.0" encoding="UTF-8"?> <wispaccessgatewayparam< th=""></wispaccessgatewayparam<></lf></cr></pre>
1584 1585 1586 1587 1588 1589 1590 1591 1592 1593	<pre>inatingServer=http://xxx.yyy.zzz.eee/ <cr><lf> Authentication Reply (Login Successful) <?xml version="1.0" encoding="UTF-8"?> <wispaccessgatewayparam< th=""></wispaccessgatewayparam<></lf></cr></pre>
1584 1585 1586 1587 1588 1589 1590 1591 1592 1593 1594	<pre>inatingServer=http://xxx.yyy.zzz.eee/ <cr><lf> Authentication Reply (Login Successful) <?xml version="1.0" encoding="UTF-8"?> <wispaccessgatewayparam< th=""></wispaccessgatewayparam<></lf></cr></pre>
1584 1585 1586 1587 1588 1589 1590 1591 1592 1593 1594 1595	<pre>inatingServer=http://xxx.yyy.zzz.eee/ <cr><lf> Authentication Reply (Login Successful) <?xml version="1.0" encoding="UTF-8"?> <wispaccessgatewayparam< th=""></wispaccessgatewayparam<></lf></cr></pre>
1584 1585 1586 1587 1588 1589 1590 1591 1592 1593 1594	<pre>inatingServer=http://xxx.yyy.zzz.eee/ <cr><lf> Authentication Reply (Login Successful) <?xml version="1.0" encoding="UTF-8"?> <wispaccessgatewayparam< th=""></wispaccessgatewayparam<></lf></cr></pre>
1584 1585 1586 1587 1588 1589 1590 1591 1592 1593 1594 1595 1596	<pre>inatingServer=http://xxx.yyy.zzz.eee/ <cr><lf> Authentication Reply (Login Successful) <?xml version="1.0" encoding="UTF-8"?> <wispaccessgatewayparam< th=""></wispaccessgatewayparam<></lf></cr></pre>
1584 1585 1586 1587 1588 1589 1590 1591 1592 1593 1594 1595 1596 1597	<pre>inatingServer=http://xxx.yyy.zzz.eee/ <cr><lf> Authentication Reply (Login Successful) <?xml version="1.0" encoding="UTF-8"?> <wispaccessgatewayparam< th=""></wispaccessgatewayparam<></lf></cr></pre>
1584 1585 1586 1587 1588 1589 1590 1591 1592 1593 1594 1595 1596 1597 1598 1599 1600	<pre>inatingServer=http://xxx.yyy.zzz.eee/ <cr><lf> Authentication Reply (Login Successful) <?xml version="1.0" encoding="UTF-8"?> <wispaccessgatewayparam< th=""></wispaccessgatewayparam<></lf></cr></pre>
1584 1585 1586 1587 1588 1589 1590 1591 1592 1593 1594 1595 1596 1597 1598 1599 1600 1601	<pre>inatingServer=http://xxx.yyy.zzz.eee/</pre>
1584 1585 1586 1587 1588 1589 1590 1591 1592 1593 1594 1595 1596 1597 1598 1599 1600	<pre>inatingServer=http://xxx.yyy.zzz.eee/</pre>
1584 1585 1586 1587 1588 1589 1590 1591 1592 1593 1594 1595 1596 1597 1598 1599 1600 1601	<pre>inatingServer=http://xxx.yyy.zzz.eee/</pre>
1584 1585 1586 1587 1588 1589 1590 1591 1592 1593 1594 1595 1596 1597 1598 1599 1600 1601 1602 1603 1604	<pre>inatingServer=http://xxx.yyy.zzz.eee/ <cr><lf> Authentication Reply (Login Successful) <?xml version="1.0" encoding="UTF-8"?> <wispaccessgatewayparam xmlns:xsi=http://www.w3.org/2001/XMLSchema-instance xsi:noNamespaceSchemaLocation="http://www.acmewisp.com/WISPAccessGate wayParam.xsd"&gt; <authenticationreply> <authenticationreply> <responsecode>50</responsecode> <replymessage>Authentication Success</replymessage> <loginresultsurl> http://www.acmewisp.com/loginresults/ <logoffurl>http://www.acmewisp.com/logoff/</logoffurl> </loginresultsurl></authenticationreply> </authenticationreply>  Authentication Reply (Login rejected)</wispaccessgatewayparam </lf></cr></pre>
1584 1585 1586 1587 1588 1589 1590 1591 1592 1593 1594 1595 1596 1597 1598 1599 1600 1601 1602 1603 1604 1605	<pre>inatingServer=http://xxx.yyy.zzz.eee/ <cr><lf> Authentication Reply (Login Successful) <?xml version="1.0" encoding="UTF-8"?> <wispaccessgatewayparam xmlns:xsi=http://www.w3.org/2001/XMLSchema-instance xsi:noNamespaceSchemaLocation="http://www.acmewisp.com/WISPAccessGate wayParam.xsd"&gt; <authenticationreply> <authenticationreply> <authenticationreply> <responsecode>50</responsecode> <replymessage>Authentication Success</replymessage> <loginresultsurl> http://www.acmewisp.com/loginresults/  <loginflexultsurl> <loginflexultsurl> </loginflexultsurl></loginflexultsurl></loginresultsurl></authenticationreply>  Authentication Reply (Login rejected) <?xml version="1.0" encoding="UTF-8"?></authenticationreply></authenticationreply></wispaccessgatewayparam </lf></cr></pre>
1584 1585 1586 1587 1588 1589 1590 1591 1592 1593 1594 1595 1596 1597 1598 1599 1600 1601 1602 1603 1604 1605 1606	<pre>inatingServer=http://xxx.yyy.zzz.eee/</pre>
1584 1585 1586 1587 1588 1589 1590 1591 1592 1593 1594 1595 1596 1597 1598 1599 1600 1601 1602 1603 1604 1605 1606 1607	<pre>inatingServer=http://xxx.yyy.zzz.eee/</pre>
1584 1585 1586 1587 1588 1589 1590 1591 1592 1593 1594 1595 1596 1597 1598 1599 1600 1601 1602 1603 1604 1605 1606 1607 1608	<pre>inatingServer=http://xxx.yyy.zzz.eee/</pre>
1584 1585 1586 1587 1588 1589 1590 1591 1592 1593 1594 1595 1596 1597 1598 1599 1600 1601 1602 1603 1604 1605 1606 1607 1608 1609	<pre>inatingServer=http://xxx.yyy.zzz.eee/</pre>
1584 1585 1586 1587 1588 1589 1590 1591 1592 1593 1594 1595 1596 1597 1598 1599 1600 1601 1602 1603 1604 1605 1606 1607 1608	<pre>inatingServer=http://xxx.yyy.zzz.eee/</pre>

```
1612
                    <ResponseCode>100</ResponseCode>
1613
                    <ReplyMessage>Invalid Password</ReplyMessage>
1614
                    <LoginResultsURL>
1615
                      http://www.acmewisp.com/loginresults/
1616
                    </LoginResultsURL>
1617
                    <LogoffURL>http://www.acmewisp.com/logoff/</LogoffURL>
1618
                  </AuthenticationReply>
1619
                </WISPAccessGatewayParam>
1620
            Authentication Reply (Login failed – unexpected RADIUS protocol error)
1621
1622
                <?xml version="1.0" encoding="UTF-8"?>
1623
                <WISPAccessGatewayParam
1624
                     xmlns:xsi=http://www.w3.org/2001/XMLSchema-instance
1625
                     xsi:noNamespaceSchemaLocation="http://www.acmewisp.com/WISPAccessGate
1626
                wayParam.xsd">
1627
                  <AuthenticationReply>
1628
                    <MessageType>120</MessageType>
1629
                    <ResponseCode>102</ResponseCode>
1630
                    <ReplyMessage>RADIUS Error</ReplyMessage>
1631
                    <LoginResultsURL>
1632
                      http://www.acmewisp.com/loginresults/
1633
                    </LoginResultsURL>
1634
                    <LogoffURL>http://www.acmewisp.com/logoff/</LogoffURL>
1635
                  </AuthenticationReply>
1636
                </WISPAccessGatewayParam>
1637
1638
            Authentication Reply (Login failed – internal access gateway error)
1639
                <?xml version="1.0" encoding="UTF-8"?>
1640
                <WISPAccessGatewayParam
1641
                     xmlns:xsi=http://www.w3.org/2001/XMLSchema-instance
1642
                     xsi:noNamespaceSchemaLocation="http://www.acmewisp.com/WISPAccessGate
1643
                wayParam.xsd">
1644
                  <AuthenticationReply>
1645
                  <MessageType>120</MessageType>
1646
                  <ResponseCode>255</ResponseCode>
1647
                    <ReplyMessage>Access Gateway Error</ReplyMessage>
1648
                    <LoginResultsURL>
1649
             http://www.acmewisp.com/loginresults/
1650
           </LoginResultsURL>
1651
                    <LogoffURL>http://www.acmewisp.com/logoff/</LogoffURL>
1652
                  </AuthenticationReply>
1653
                </WISPAccessGatewayParam>
1654
1655
            Authentication Reply (Polling)
1656
1657
                <?xml version="1.0" encoding="UTF-8"?>
1658
                <WISPAccessGatewayParam
1659
                     xmlns:xsi=http://www.w3.org/2001/XMLSchema-instance
1660
                     xsi:noNamespaceSchemaLocation="http://www.acmewisp.com/WISPAccessGate
1661
                     wayParam.xsd">
1662
                  <AuthenticationPollReply>
1663
                    <MessageType>140</MessageType>
1664
                    <ResponseCode>201</ResponseCode>
1665
                    <ReplyMessage>Authentication Pending</ReplyMessage>
1666
                    <Delay>5</Delay>
1667
                    <LogoffURL>http://www.acmewisp.com/logoff/</LogoffURL>
1668
                  </AuthenticationPollReply>
1669
                </WISPAccessGatewayParam>
1670
1671
             Client-initiated Connection Termination (logoff) of Authenticated User
1672
                GET {Logoff URL} <CR><LF><CR><LF>
1673
```

1674	Logoff Reply(Logoff Successful)
1675	xml version="1.0" encoding="UTF-8"?
1676	<pre><wispaccessgatewayparam< pre=""></wispaccessgatewayparam<></pre>
1677	<pre>xmlns:xsi=http://www.w3.org/2001/XMLSchema-instance</pre>
1678	xsi:noNamespaceSchemaLocation="http://www.acmewisp.com/WISPAccessGate
1679	wayParam.xsd">
1680	<logoffreply></logoffreply>
1681	<messagetype>130</messagetype>
1682	<responsecode>150</responsecode>
1683	
1684	
1685	
1686	Logoff Reply (Logoff failed – Access Gateway internal error)
1687	Logojj Kepij (Logojj juncu - Access Gueway inclina crior)
1688	xml version="1.0" encoding="UTF-8"?
1689	<pre><wispaccessgatewayparam< pre=""></wispaccessgatewayparam<></pre>
1690	xmlns:xsi=http://www.w3.org/2001/XMLSchema-instance
1691	xsi:noNamespaceSchemaLocation="http://www.acmewisp.com/WISPAccessGate
1692	wayParam.xsd">
1693	<logoffreply></logoffreply>
1694	<pre><messagetype>130</messagetype></pre>
1695	<responsecode>255</responsecode>
1696	
1697	
1698	.,